

SCHOOL DISTRICT 35 | LANGLEY

SCHOOL DISTRICT & COMMUNITY REPORT 2020/2021



ACKNOWLEDGEMENTS

We express our deep gratitude to the $x^w m \partial \theta k^w \partial \dot{y} \partial m$ (Musqueam) Nation for the privilege of working on their traditional, ancestral and unceded territory at the Point Grey Campus of the University of British Columbia.

The Middle Years Development Instrument (MDI) project is made possible with funding from BC school districts and school boards across the country. We would like to thank and acknowledge all participating school districts for their support of and collaboration towards this project.

We are grateful to the teachers, education staff and school administrators who work directly with us to gather data and use our reports. This includes a commitment to training and completing questionnaires, engaging with students, parents and caregivers and using HELP's data and research in schools, districts and communities. We also extend our warmest appreciation to the students who take the time to share their experiences with us. Thank you.

We would like to acknowledge the Max Bell Foundation for their contributions and continued support towards the MDI research project.

HELP would like to acknowledge the exceptional support we have received since 2001 from the Ministries of Children and Family Development, Education and Health. This investment has enabled the expansion of HELP's unique child development monitoring system that supports high quality, evidence-informed decisions on behalf of children and their families.

DR. KIMBERLY SCHONERT-REICHL

HELP's Middle Years research is led by Dr. Kimberly Schonert-Reichl. HELP acknowledges Dr. Schonert-Reichl for her leadership and expertise in social and emotional development research, her dedication to exploring children's experiences in the middle years and for raising the profile of children's voices, locally and internationally.

ABOUT THE HUMAN FARLY I FARNING PARTNERSHIP

The Human Early Learning Partnership (HELP) is an interdisciplinary research institute based at the School of Population and Public Health, Faculty of Medicine, at the University of British Columbia. HELP's unique partnership brings together researchers and practitioners from across BC, Canada and internationally to address complex child development issues. HELP's research projects explore how different environments and experiences contribute to health and social inequities in children's development over their life course.

The institute was founded by Drs. Clyde Hertzman and Hillel Goelman in 1999. Clyde's vision for HELP was to advance knowledge about child development and importantly, to apply this knowledge in communities. This report, and the work of HELP over two decades, would not have been possible without his vision and passion.

To learn more please visit our website at earlylearning.ubc.ca (http://earlylearning.ubc.ca/).

Suggested Citation

Human Early Learning Partnership. Middle Years Development Instrument [MDI] Grade 5 report. School District & Community Results, 2020-2021. Langley (SD35).

Vancouver, BC: University of British Columbia, School of Population and Public Health; April 2022.

TABLE OF CONTENTS

- 1. INTRODUCTION TO THE MDI
- 2. ABOUT THIS REPORT
- 3. **2020/2021 RESULTS FOR LANGLEY**
 - DEMOGRAPHICS
 - WELL-BEING & ASSET INDICES
 - SOCIAL & EMOTIONAL DEVELOPMENT
 - PHYSICAL HEALTH & WELL-BEING
 - CONNECTEDNESS
 - USE OF AFTER-SCHOOL TIME
 - SCHOOL EXPERIENCES
- 4. MOVING TO ACTION WITH DISCOVERMDI.CA
- 5. **REFERENCES**

INTRODUCTION TO THE MDI

WHY THE MIDDLE YEARS MATTER

Experiences in the middle years, especially between the ages of 10 to 13, have critical and long lasting effects. They are powerful predictors of adolescent adjustment and future success. During this time, children are experiencing significant cognitive, social and emotional changes that establish their lifelong identity and set the stage for adolescence and adulthood. The overall health and well-being of children in their middle years affects their ability to concentrate and learn, develop and maintain friendships and make thoughtful decisions.

During the late middle childhood years (also referred to as early adolescence), children have an increased awareness of themselves and others. During middle childhood they are developing ideas about how they may or may not "fit in" to their social and academic environments (Rubin et al., 2006). These ideas have the power to either promote health and academic achievement or lead to negative outcomes such as depression and anxiety in adulthood (Jacobs et al., 2008). Although middle childhood is a time of risk, it is also a time of opportunity. There is mounting evidence to suggest that positive relationships to adults and peers during this critical time act to increase a child's resiliency and school and life success.

WHAT IS THE MIDDLE YEARS DEVELOPMENT INSTRUMENT?

The Middle Years Development Instrument (MDI) is a self-report questionnaire that asks children in Grade 4 to Grade 8 about their thoughts, feelings and experiences in school and in the community. It is a unique and comprehensive questionnaire that helps us gain a deeper understanding of how children are doing at this stage in their lives. Researchers working at the Human Early Learning Partnership (HELP) are using results to learn more about children's social-emotional health and well-being. In addition, the MDI is being used across sectors to support collaboration and inform policy and practice.

The MDI uses a strengths-based approach to assess five areas of development that are strongly linked to well-being, health and academic achievement. In addition, the MDI focuses on highlighting the promotive and protective factors and assets that are known to support and optimize development in middle childhood. These areas are: Social and Emotional Development, Physical Health and Well-Being, Connectedness, Use of After-School Time and School Experiences. Each of these dimensions is made up of several measures. Each measure is made up of one or more individual questions.

Combining select measures from the MDI helps us paint a more comprehensive portrait of children's overall well-being and the assets that contribute to their healthy development. The results for key MDI measures are summarized by two indices: The Well-Being Index and the Assets Index.

The following illustrates the relationship between MDI dimensions and measures, and highlights which measures contribute to the Well-Being and Assets Indices.

MDI DIMENSIONS & MEASURES

- A measure in the Well-Being Index
- A measure in the Assets Index
- A measure in the Grade 6, 7 and 8 MDI only



SOCIAL & EMOTIONAL DEVELOPMENT

Measures

o Optimism **Empathy** Prosocial Behaviour

Self-Esteem

Happiness

Absence of Sadness

Absence of Worries Self-Regulation (Short-Term) Self-Regulation (Long-Term)

* Responsible Decision-Making

* Self-Awareness

* Perseverance

* Assertiveness

* Citizenship/Social Responsibility

Transportation To and From



PHYSICAL HEALTH AND WELL-BEING

Measures

General Health

Eating Breakfast

Meals with Adults in Your Family Food

Frequency of Good Sleep Help-Seeking for Emotional Well-Being

School



CONNECTEDNESS

Measures

Adults at School Adults at Home Adults in the Peer Belonging

Neighbourhood Friendship Intimacy **Important Adults**



USE OF AFTER-SCHOOL TIME

Measures

Organized Activities

o Educational Lessons or Activities

Youth Organizations

Sports Music or Arts How Children Spend their Time After-school People/Places Children's Wishes and Barriers



SCHOOL EXPERIENCES

Measures

Academic Self-Concept School Climate

School Belonging Motivation

Future Goals

Victimization and Bullying

For more information on all of the measures, including questions, response options and scoring for the MDI results found in this report, please refer to the MDI Companion Guide (https://www.discovermdi.ca/resources/mdi-companion-guide/). For additional resources visit, the <u>Discover MDI Field Guide (https://www.discovermdi.ca/category/mdi-essentials/)</u>.

CONNECTING THE MDI WITH THE PERSONAL AND SOCIAL COMPETENCIES OF THE BC CURRICULUM

Your MDI data provide a unique approach to understanding children's social and emotional development and well-being in relation to the <u>BC Ministry of Education's Personal and Social Competencies (https://curriculum.gov.bc.ca/competencies)</u>.

Areas measured by the MDI reflect facets of the "Personal and Social Competency" domain of BC's Curriculum, providing valuable information for understanding children's growth and progress within this core competency. The MDI questions provide an opportunity for students to self-assess and reflect on their social and personal competency, including reflecting on MDI concepts, questions and results.



PERSONAL & SOCIAL COMPETENCIES

Positive Personal & Cultural Identity

Related MDI Measures:

- Connectedness to Adults at Home, School and Community
- Peer Belonging
- Friendship Intimacy
- Empathy
- School Belonging
- School Climate
- Self-Esteem
- Academic Self-Concept
- Importance of Grades
- Friends & Learning
- Self-Awareness
- Perseverance
- Responsible Decision-Making

Personal Awareness & Responsibility

Related MDI Measures:

- Academic Self-Concept
- Self-Esteem
- Self-Regulation
- General Health
- Optimism
- Self-Awareness
- Perseverance
- Responsible Decision-Making
- Assertiveness
- Use of After-School Time

Social Responsibility

Related MDI Measures:

- Citizenship and Social Responsibility
- Prosocial Behaviour
- Empathy
- School Climate
- · Connectedness to Adults at School
- · Connectedness to Peers
- Self-Regulation
- Assertiveness

ABOUT THIS REPORT

Important Message about 2020-2021 MDI Results

In 2018-2019, MDI data collection was moved from November to January/February in response to requests from MDI school districts, and this may have had an influence on a range of MDI measures. Please don't hesitate to contact the MDI team at mdi@help.ubc.ca if you have any questions about your MDI results.

HOW THE RESULTS ARE REPORTED

School district data in this report includes all children who participated within the public school district in 2020/2021. Administration of the MDI took place between the months of January to mid-March 2021.

School district data is compared to the average for all districts, which includes children from all participating public school districts. Districts with large populations contribute more in computing the average for all districts than districts with smaller populations. Results for large districts tend to be closer to the average for all districts. Please see the table below for a list of participating districts, and note that the average is based on participating districts and does not represent all school districts in the entire province.

Where school districts or neighbourhoods contain fewer than 35 children, the results are suppressed. The data in this report have been rounded. Many questions on the MDI allow children to provide multiple responses. Totals for some measures and questions may not equal 100%.

#	School District	# of Children	Participation Rate
10	Arrow Lakes	29	82%
23	Central Okanagan	1,528	88%
33	Chilliwack	841	82%
34	Abbotsford	1,293	85%
35	Langley	1,198	76%
38	Richmond	1,009	71%
43	Coquitlam	1,878	83%
46	Sunshine Coast	199	78%
48	Sea to Sky	347	84%
52	Prince Rupert	82	51%
75	Mission	399	76%
83	North Okanagan-Shuswap	458	86%
	Total	9,261	

UNDERSTANDING MDI DATA

The MDI Companion Guide provides information on all of the measures, including questions, response options and scoring, for the MDI results found in this report. The guide is available to download here (https://www.discovermdi.ca/resources/mdi-companion-guide/).

For more information on the MDI, including answers to common questions such as, what is the MDI; why use the MDI and how to use the MDI, visit the Discover MDI Field Guide (https://www.discovermdi.ca/).



2020/2021 RESULTS FOR LANGLEY

DEMOGRAPHICS

Population		Gender Identity	
Total Sample	1198	Boys	50%
Participation Rate	76%	Girls	50%
Children completing MDI at school	99%	In Another Way	1%
Children completing MDI at home	1%		

A note on how we are asking about gender identity

In the 2017/18 school year, for the first time, children were able to describe *themselves* through choices that included: "boy," "girl" or "in another way."

Following a review of the responses, this question was refined in the 2018/19 school year to instruct children to describe their *gender* as "boy," "girl" or, if they see themselves "in another way," to describe their gender using their own words. This question may continue to evolve.

Languages Spoken at Home

First Nations, Inuit or Métis	0%	Mandarin	3%
Cantonese	0%	Punjabi	2%
English	93%	Spanish	2%
French	4%	Filipino/Tagalog	1%
Hindi	1%	Vietnamese	1%
Japanese	1%	Other	9%
Korean	6%		

Total Sample: Refers to the total number (#) of children represented in this report. Children are included in the sample if they complete a question and the data are reported.

Participation Rate: Refers to the percentage of the Grade 5 population that participated in the MDI survey this year. In 2020/21, due to the global pandemic and in response to requests from school districts, boards and/or associations, the MDI was administered to a small percentage of children at home or in remote settings.

Gender Identity: Children are asked to describe their gender as "Boy," "Girl" or "In another way." Children may choose not to answer the question at all. Children are able to select more than one response and therefore, in some cases, percentages may not add to 100%. Data are suppressed where fewer than 5 children selected the response.

Languages Spoken at Home: Children are able to select more than one language spoken at home.

First Nations, Inuit or Métis Languages: If a child selects "First Nations, Inuit or Métis" as a language spoken in the home, they are then asked to identify, if possible, the specific language. First Nations, Inuit or Métis language data are not publicly available.

Other: A limited selection of languages is offered on the MDI questionnaire. The "Other" category gives children an opportunity to enter their own response(s).

WELL-BEING & ASSETS INDICES

Combining select measures from the MDI helps us paint a more comprehensive portrait of children's overall well-being and the assets that contribute to their healthy development. The results for key MDI measures are summarized by two indices. This section of the report focuses on results for the Well-Being Index and the Assets Index. Learn more about the important relationship between individual measures, the well-being index and the assets index in the <u>Discover MDI Field Guide (https://www.discovermdi.ca/introto-mdi-dimensions-and-indices/)</u>.

WELL-BEING INDEX

The Well-Being Index combines MDI measures relating to children's physical health and social and emotional development that are of critical importance during the middle years. These are: Optimism, Happiness, Self-Esteem, Absence of Sadness and General Health.

Scores from these five measures are combined and reported by three categories of well-being, providing a holistic summary of children's mental and physical health.

MEASURES
Optimism
Happiness
Self-Esteem
Absence of Sadness

General Health



High Well-Being (Thriving)
Children who score in the high range on at least 4 of the 5 measures of well-being and have no low-range scores.

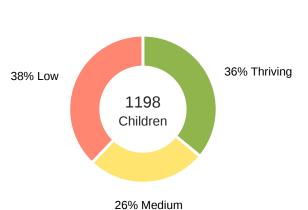


Medium Well-Being Children who score in the high range on fewer than 4 of the 5 measures of well-being, and have no low-range scores.

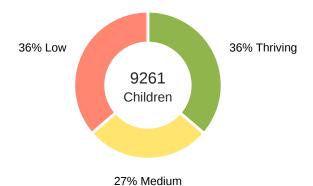


Low Well-Being Children who score in the low range on at least 1 of the 5 measures of well-being.





ALL PARTICIPATING DISTRICTS



ASSETS INDEX

The Assets Index combines MDI measures that highlight four key assets that help to promote children's positive development and well-being. Assets are positive experiences, relationships or behaviours present in children's lives. Assets are considered actionable, meaning that schools and communities can focus their efforts in these areas to create the conditions and contexts where children can thrive.

Note: School Experiences are also considered to be an asset that contribute to children's well-being; however, this asset is not reported as part of the Assets Index to prevent the ranking of individual schools or sites. Please refer to the School Climate and Bullying and Victimization measures for data related to this asset.



ADULT RELATIONSHIPS
Adults at School
Adults in the Neighbourhood
Adults at Home



PEER RELATIONSHIPS
Peer Belonging
Friendship Intimacy

<70%



NUTRITION & SLEEP
Eating Breakfast
Meals with Adults in Your
Family
Frequency of Good Sleep



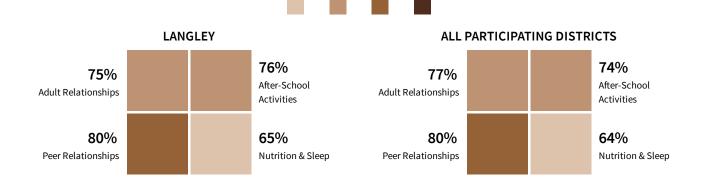
AFTER-SCHOOL ACTIVITIES
Organized Activities

Percentage of children reporting the presence of an asset

80-89%

90%>

70-79%

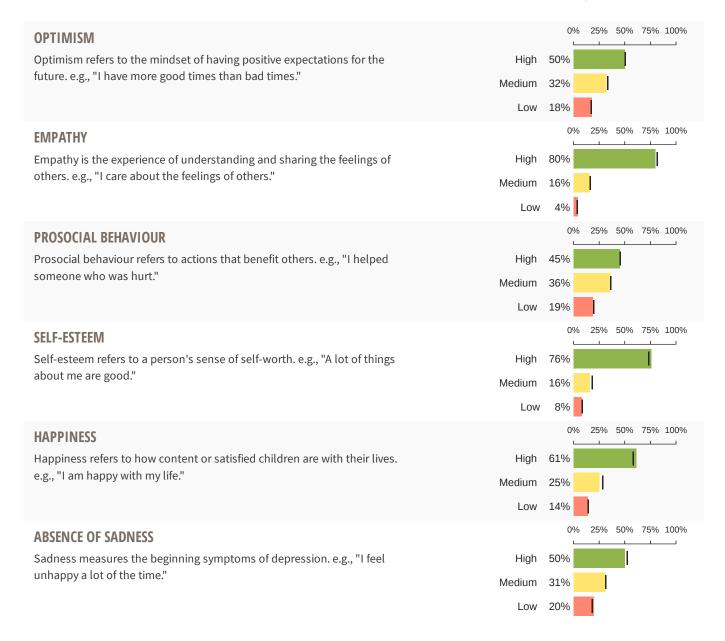


Social and emotional competence is integral to children's social and emotional development and includes the ability to understand and manage emotions, develop caring and empathy for others, establish positive relationships, make responsible decisions, and handle challenging situations effectively (Weissberg et al., 2015). Promoting children's social and emotional competence is critical for their successful development across the lifespan (Jones et al., 2015). For example, social and emotional competence is associated with greater motivation and success in school (Mahoney et al., 2020), as well as positive outcomes later in life, such as earning a college degree, finding stable employment, engaging in a healthy lifestyle, and psychological well-being (Domitrovich et al., 2017). Social and emotional competencies can be best promoted when children experience supportive environments across multiple contexts - at school with teachers and peers, in the home with elders, family, or caregivers, and in after-school programs with peers and community members.

Detailed information on the MDI survey questions and response scales for Social and Emotional Development are available in the Discover MDI Field Guide (https://www.discovermdi.ca/social-emotional-development/).

RESULTS FOR LANGLEY

| Average for all Districts



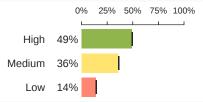
ABSENCE OF WORRIES

Worries measure the beginning symptoms of anxiety. e.g., "I worry a lot that other people might not like me."

0% 25% 50% 75% 100% High 40% Medium 23% Low 36%

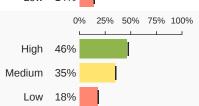
SELF-REGULATION (LONG-TERM)

Long-term self-regulation requires adapting present behaviour to achieve a goal in the future. e.g., "If something isn't going according to my plans, I change my actions to try and reach my goal."



SELF-REGULATION (SHORT-TERM)

Short-term self-regulation is about impulse control. It requires adapting behaviour or emotions to meet an immediate goal. e.g., "I can calm myself down when I'm excited or upset."





RESEARCH HIGHLIGHTS SOCIAL AND EMOTIONAL DEVELOPMENT

Social and emotional competencies include children's ability to recognize, understand, and effectively respond to emotions, manage stress and be optimistic. They also include showing concern for others, sustaining healthy relationships and making effective personal and social decisions (Weissberg, Durlak, Domitrovitch, & Gullota, 2015).

Middle childhood is an important time for promoting self-regulation and problem-solving strategies to help children persevere in the face of obstacles and setbacks. Related skills and strategies learned during middle childhood tend to stick with children throughout the rest of their lives (Skinner et al., 2016).

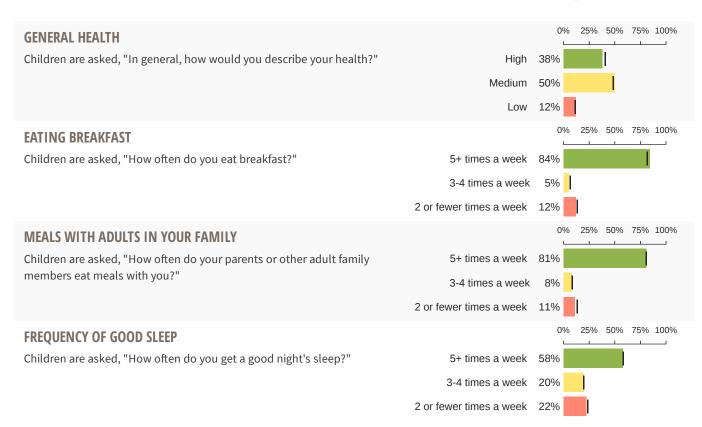
A Vancouver-based study asked Grade 10 children to volunteer 1-1.5 hours per week with elementary school children. After 10 weeks researchers found participants had significantly decreased their risk for cardiovascular disease. The greatest health benefits were seen in adolescents who displayed the highest self-report measures of empathy (Schreier, Schonert-Reichl, & Chen. 2013).

Promoting children's physical health and well-being in the middle years lays the foundation for a healthy lifestyle. Physical health outcomes are not uniquely controlled by genetics. They can also be influenced by external factors such as family relationships, connections with peers, and larger economic and social conditions (Hertzman, C., & Boyce. T., 2010). Children who feel healthy are more likely to be engaged in school, feel a connection to their teachers, perform better academically, and are less likely to be bullied or bully others (Forrest et al., 2013). Being physically active also promotes children's mental health (Moeijes et al., 2018). Children benefit from guidance and opportunities that support the development of healthy habits - such as regular physical activity, quality sleep and healthy meals - that they can carry forward into adolescence and adulthood.

Detailed information on the MDI survey questions and response scales for Physical Health and Well-Being are available in the <u>Discover MDI Field Guide (https://www.discovermdi.ca/physical-health-well-being/)</u>.

RESULTS FOR LANGLEY

| Average for all Districts



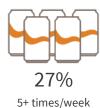
WHAT TIME DO YOU USUALLY GO TO BED DURING THE WEEKDAYS?



HOW OFTEN DO YOU EAT FOOD LIKE POP, CANDY, POTATO CHIPS, OR SOMETHING ELSE?







2-4 times/week

HELP-SEEKING FOR EMOTIONAL WELL-BEING

WHO WOULD YOU TALK TO IF YOU WERE FEELING SAD, STRESSED, OR WORRIED?

Examples provided include a teacher, school counselor, parent, grandparent, older sibling or cousin, elder, after-school program staff, doctor, nurse etc. (Children can select all of the options that apply; therefore, percentages may not total 100%.)

An adult at school	34%
A family member	80%
An adult in my community	9%
A health professional	17%
My friend(s)	61%
Don't know who to talk to	7%
Prefer to handle it on my own	20%
Talk to someone else (someone not on this list)	7%

TRANSPORTATION TO AND FROM SCHOOL

Children are asked, "How do you usually get to school?"; "How do you usually get home from school?" and "If you could choose, how would you wish to get to and from school?"

	To School	From School	Wish
Car	63%	53%	33%
School bus	2%	3%	9%
Public transportation (public bus, train or ferry)	0%	0%	3%
Walk	30%	38%	25%
Cycle, skateboard, scooter or rollerblade	3%	3%	22%
Something else	2%	2%	8%



Eating meals together as a family often is related to increased self-esteem and school success, and decreased chance of eating disorders, substance abuse, violent behaviour and symptoms of depression (Harrison et al., 2015).

Seeking help for emotional support from appropriate and effective resources, such as school adults, parents and family members, health professional, and counsellors, can help promote positive mental health and resilience, and serve as a protective factor for mental illness (Rickwood et al., 2005; Xu et al., 2018).

Children ages 5 to 13 need 9–11 hours of uninterrupted sleep a night (Hirshkowitz et al., 2015). When children do not get enough sleep they are more likely to have troubles at school, be involved in family disagreements and display symptoms of depression (Smaldone, Honig, & Byrne, 2007).

Because of changes in the brain that take place around the time of puberty, children are more strongly attracted to junk foods that contain high amounts of fat and sugar than adults (Reichelt, 2016).



Belonging is a fundamental need for everyone. Feeling a sense of connectedness to family, peers, school, and community is one of the most important assets for a child's well-being, health, and success in life (Masten, 2018; Thomson et al., 2018). Research shows that children with positive peer relationships feel better about themselves, experience greater mental health, are more prosocial, and perform better academically (Wentzel, 1998). A single caring adult, be it a family member, coach, teacher, an elder, or a neighbour, can positively influence a child's life and promote resilience (Werner, 2004). Children's life satisfaction is related to their sense of belonging with peers and their supportive relationships with adults even more so than family income or personal health (Gadermann et al., 2015; Oberle et al., 2014). This is true across cultures (Emerson et al., 2018). For children, connectedness to land, language, and culture also can play an important role in encouraging a strong and healthy sense of identity (First Nations Information Governance Centre, 2016).

Detailed information on the MDI survey questions and response scales for Connectedness is available in the <u>Discover MDI Field</u> <u>Guide (https://www.discovermdi.ca/connectedness/)</u>.

RESULTS FOR LANGLEY

Average for all Districts

CONNECTEDNESS WITH ADULTS

ADULTS AT SCHOOL

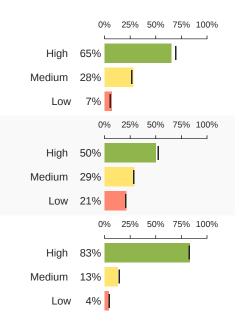
Assesses the quality of relationships children have with the adults they interact with at school. e.g., "At my school there is an adult who believes I will be a success."

ADULTS IN THE NEIGHBOURHOOD/COMMUNITY

Assesses the quality of relationships children have with the adults they interact with in their neighbourhood or community. e.g., "In my neighbourhood/community there is an adult who really cares about me."

ADULTS AT HOME

Assesses the quality of relationships children have with the adults in their home. e.g., "In my home there is a parent or other adult who listens to me when I have something to say."



NUMBER OF IMPORTANT ADULTS AT SCHOOL



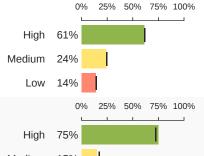
One 11% 12% None 23% 23%

Average for all Districts

CONNECTEDNESS WITH PEERS

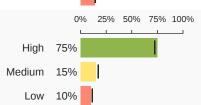
PEER BELONGING

Measures children's feelings of belonging to a social group. e.g., "When I am with other kids my age, I feel I belong."



FRIENDSHIP INTIMACY

Assesses the quality of relationships children have with their peers. e.g., "I have a friend I can tell everything to."





RESEARCH HIGHLIGHTS CONNECTEDNESS

Children who do not feel part of a group or feel cast out by their own group are at risk of anxiety and depression. They are also at higher risk of low school attendance and future school drop-out (Veiga et al., 2014).

Strong social connections in adolescence are a better predictor of well-being in adulthood than their academic achievement (Olsson, 2013).

For younger students during elementary and middle school years, a nurturing and caring relationship with a classroom teacher is vital. Connections with warm and accepting teachers enhance emotional well-being, increase motivation, engagement and success in school for children in early adolescence. They are also buffers for children who are experiencing mental health problems (Oberle, 2018).

Social competencies and friendship-building skills can buffer children against bullying, anxiety and depression (Guhn et al., 2013).

Children's involvement in activities outside of school hours exposes them to important social environments. After-school activities, such as art and music classes, sports leagues, and community groups provide distinct experiences that help children to build relationship and social and emotional skills (Vandell et al., 2020). Children who participate in structured extracurricular activities experience school success and are less likely to drop out of school (Thouin et al., 2020). Data from the MDI helps to fill a gap in the research on children's participation in activities during the "critical hours" (from 3 pm to 6 pm) when children are most often left unsupervised (Schonert-Reichl et al., 2013).

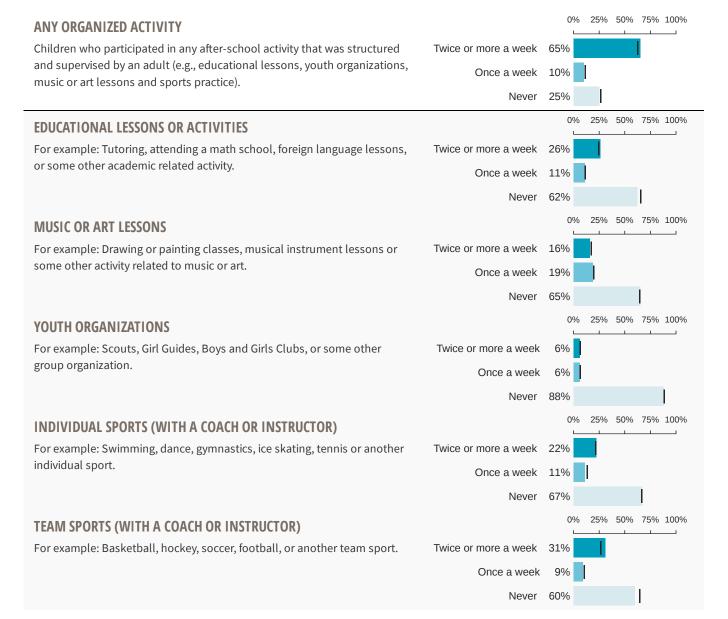
Detailed information on the MDI survey questions and response scales for Use of After-School Time is available in the <u>Discover MDI Field Guide (https://www.discovermdi.ca/use-of-after-school-time/)</u>.

RESULTS FOR LANGLEY

| Average for all Districts

AFTER-SCHOOL ACTIVITIES

Children were asked, "During the last week after school (from 3 pm - 6 pm), how many days did you participate in?":



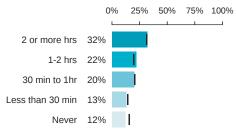
HOW CHILDREN SPEND THEIR TIME

Children were asked how they spend their time during the after-school hours of 3 pm - 6 pm:

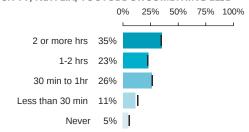
Percentage of children who reported:

COMPUTER USE & TV

VIDEO OR COMPUTER GAMES

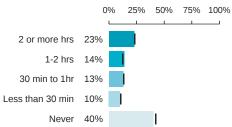


WATCH TV, NETFLIX, YOUTUBE OR SOMETHING ELSE

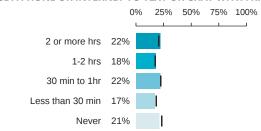


SOCIALIZING WITH FRIENDS

HANG OUT WITH FRIENDS IN PERSON

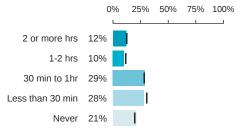


USE A PHONE OR INTERNET TO TEXT OR CHAT WITH FRIENDS

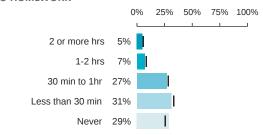


READING & HOMEWORK

READ FOR FUN

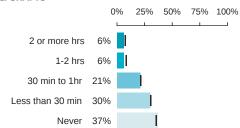


DO HOMEWORK

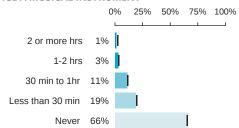


ARTS & MUSIC

ARTS & CRAFTS

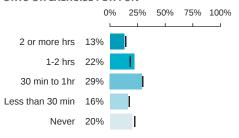


PRACTICE A MUSICAL INSTRUMENT



SPORTS

PLAY SPORTS OR EXERCISE FOR FUN



WHAT CHILDREN WISH TO BE DOING



Children were asked what they want to be doing during the after-school hours of 3 pm - 6 pm:

I am already doing the activities I want to be doing

77%

I wish I could do additional activities

28%

I am doing some of the activities I want, but I wish I could do more

6%

Children who answered that they wish to be doing additional activities were asked to identify one activity they wish they could do and where they would like to do it. Note: responses are grouped into categories for reporting purposes.

WISHES	(Number of Children)
Physical and/or outdoor activities	159
Music and fine arts	50
Friends and playing	44
Computer/Video Games/TV	18
Learning new things	12
Other	7
Time with family at home	7
Free time/relaxing	4

ACTIVITY TO BE?	(Number of Children)
Other	109
Home	101
Community Centre	68
School	60
Park or Playground	53

WILEDE WOLLD VOLLLIVE THIS

PERCEIVED BARRIERS TO PARTICIPATING IN DESIRED AFTER-SCHOOL ACTIVITIES



Children were asked what prevents them from doing the activities they wish to be doing after school (3 pm - 6 pm):

	(Number of Children)
I have no barriers	447
I have to go straight home after school	329
I am too busy	200
Other	187
The schedule does not fit the times I can attend	135
None of my friends are interested or want to go	109
The activity that I want is not offered	107
I don't know what's available	102
My parents do not approve	96
It costs too much	92
I am afraid I will not be good enough in that activity	90
I have too much homework to do	87
I need to take care of siblings or do things at home	83
It is not safe for me to go	73
It is too difficult to get there	46

AFTER-SCHOOL PEOPLE AND PLACES

WHERE DO YOU GO AFTER SCHOOL? (FROM 3 PM - 6 PM)

	Never	1x /week	2x +/week
Home	3%	3%	94%
Stay at school for an activity	82%	4%	14%
After-school program or child care	83%	4%	13%
Friend's house	59%	24%	17%
Park/playground/community centre	49%	25%	26%
The mall or stores	69%	22%	9%
Someplace else	51%	26%	23%

WHO ARE YOU WITH AFTER SCHOOL? (FROM 3 PM - 6 PM)

(Children can select all of the options that apply)

By myself	31%
Friends about my age	36%
Younger brothers/sisters	38%
Older brothers/sisters	33%
Mother (or stepmother/foster mother)	68%
Father (or stepfather/foster father)	52%
Other adult (for example, elder, aunt or uncle, coach, babysitter)	6%
Grandparent(s)	12%
Other	9%



IN YOUR NEIGHBOURHOOD/COMMUNITY THERE ARE SAFE PLACES WHERE YOU FEEL COMFORTABLE HANGING OUT WITH FRIENDS:

IN YOUR NEIGHBOURHOOD/COMMUNITY THERE ARE PLACES THAT PROVIDE PROGRAMS FOR KIDS YOUR AGE:

79% Yes 6% No 15% Don't know 60% Yes 7% No 32% Don't know



Participation in after-school programs can result in greater connectedness to school and success in school as well as decreased negative behaviours (Durlak et al., 2010).

Quiet reflection time and daydreaming is just as essential to brain health and development as active and focused activities (Immordino-Yang, 2012).

Children who demonstrate a lack of self-control and problem solving skills may experience the greatest benefit from activities such as music, arts and sports that help to develop these skills (Diamond, 2014).

A study examining the experiences of children in Grades 1–5 who participated in after-school programs found that children who participated in high-quality, structured after-school programs had increased social-emotional skills, in addition to fewer conduct problems and higher social self-control and assertion (Wade, 2015).

Challenging and enjoyable after-school activities can improve youth's ability to reason and problem solve, exercise choice and discipline and be creative and flexible, which are strong predictors of academic, career, and life success (Diamond, 2014).



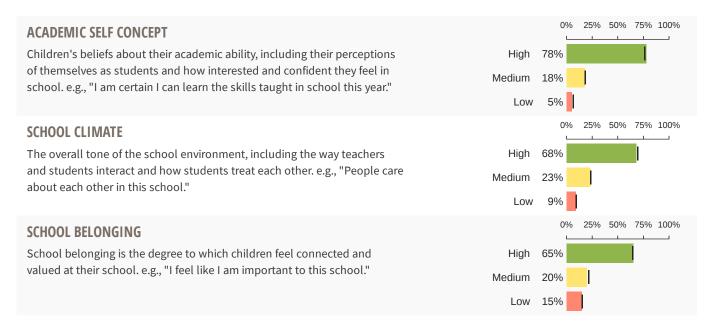
SCHOOL EXPERIENCES

Children's sense of safety and belonging at school has been shown to foster their school success in many ways. When children have positive experiences at school, they are more likely to feel they belong within their school, feel more motivated and engaged, and have higher academic achievement (Wang & Degol, 2016). Children who feel a sense of connection and belonging to school are also less likely to engage in high-risk behaviours (Eccles & Roeser, 2011). Understanding children's school experiences improves the ability to both create and cultivate school environments that are safe, caring, and supportive.

Detailed information on the MDI survey questions and response scales for School Experiences are available in the <u>Discover MDI Field Guide (https://www.discovermdi.ca/school-experiences/).</u>

RESULTS FOR LANGLEY

| Average for all Districts



Percentage of children who feel it is very important to:



72%

get good grades



Percentage of children who agree a little or agree a lot that:

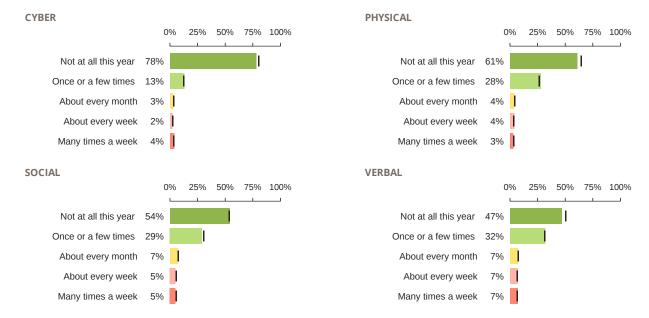
When I grow up, I have goals and plans for the future.



82%

VICTIMIZATION AND BULLYING AT SCHOOL

Children are asked: "During this school year, how often have you been bullied by other students in the following ways?":





RESEARCH HIGHLIGHTS SCHOOL EXPERIENCES

Children's perception of kindness within a school is a consistent indicator of a positive school climate. Students who see kind behaviours in students, teachers and staff also describe their school environments as being safe and encouraging places to learn. As children transition from Grade 4 to Grade 8, perceptions of kindness in schools decrease (Binfet, Gadermann & Schonert-Reichl, 2016).

Feelings of belonging are associated with lower emotional distress, the reduction of negative behaviours (such as bullying and mental health issues) and are associated to rates of higher resilience later in life (van Harmelen et al., 2016). Children and youth who demonstrate empathy are less likely to bully others and are more likely to defend against bullying. Research shows that specific empathy skills differ between those who bully, are victimized, defend or are bystanders. Focusing on developing children's understanding of what others feel results both in less bullying and more defending behaviours (van Noorden et al, 2015).

MOVING TO ACTION WITH DISCOVERMDI.CA

MDI data can support planning, foster collaboration and inform action across schools, organizations and communities. There are many opportunities for working with your MDI results and there are examples of successful initiatives from across the province to learn from.

We encourage you to take time to visit **Discover MDI:** A **Field Guide to Well-Being in Middle Childhood** at <u>discovermdi.ca</u>, an online resource where you can access information and research on the many aspects of well-being in middle childhood, resources and tools for understanding and sharing MDI data and to connect with MDI Champions who are working on similar issues in their schools and communities. Here are some key resources and tools to get you started:

UNDERSTAND YOUR MDI DATA

MDI reports provide information with both detail and depth into the social and emotional lives of children. Approach the results with a lens of curiosity, inquiry and appreciation. The Discover MDI Field Guide can walk you through https://www.discovermdi.ca/exploring-mdi-data/). It also provides background research to support further understanding of the MDI data.

CHOOSING A FOCUS: THINK BIG, START SMALL

It may be overwhelming to consider the many opportunities for change presented in the MDI data. Where will your focus be? What results do you have some influence over? How will you make change? For example, if you are interested in the area of social and emotional development, the Discover MDI Field Guide provides in-depth information on the MDI and its dimensions and measures (https://www.discovermdi.ca/intro-to-mdi-dimensions-and-indices/)_, including the measures of social and emotional development (https://www.discovermdi.ca/social-emotional-development/)_.

ENGAGING OTHERS

Increasing local dialogue on the importance of child well-being in the middle years is an excellent way to start improving outcomes for children. Once you are ready, review your MDI report with multiple audiences: children, parents and elders, caregivers and teachers, school administrators, after-school programmers, local early/middle childhood committees, local government and other community stakeholders. Visit the Discover MDI Field Guide for tips and tools to widen the conversation and to think critically about the data together (https://www.discovermdi.ca/sharing-mdi-data/).

MAKING CHANGE

The MDI provides opportunities to weave together data and local knowledge to create a change process that reflects the unique context of your school, district or community. The Discover MDI Field Guide's 'Making Change Workshops' support school and community change-makers through the process of facilitating exploration of MDI data, creating action teams and turning ideas into concrete plans. There are full facilitation guides for each workshop, paired with worksheets and companion slide decks. Explore workshop-resources (https://www.discovermdi.ca/workshops/).

SHARING DATA WITH CHILDREN

Do the results surprise you or raise further questions? Conversations with children will help explore and clarify results in these areas. Sharing data with children will provide them with an opportunity to share their perspectives and ideas on how to create environments and interactions that help them thrive. If you are wondering how to involve children of all ages and their families in exploring these results, explore MDI essential resources (https://www.discovermdi.ca/category/mdi-essentials/)

BE INSPIRED AND CONNECT WITH OTHERS

Innovation happens when people build on ideas, rather than simply duplicating them. The Discover MDI Field Guide provides opportunities to learn from seasoned MDI Champions – check out their stories and learn from their approaches,
(https://www.discovermdi.ca/making-change-with-the-mdi/) explore the collection of downloadable tools
(https://www.discovermdi.ca/category/mdi-essentials/) and find-upcoming-training-and-learning-opportunities
(https://www.discovermdi.ca/category/news-and-events/). Be inspired, edit, adapt or create new!

If you have any additional questions about the MDI project, please visit our website at earlylearning.ubc.ca/mdi or contact the MDI team at mdi@help.ubc.ca.

NEIGHBOURHOOD RESULTS



Neighbourhoods have unique characteristics that provide important context for interpreting MDI results. Understanding neighbourhood-level differences within a school district or community is essential when considering actions to support children's well-being. The neighbourhood results section includes:

Neighbourhood Maps

- Well-Being Index Map: representing the percentage of children who are "thriving."
- Assets Index Maps: representing the percentage of children reporting the presence of each of the four assets of the Assets Index: Adult Relationships, Peer Relationships, Nutrition and Sleep, and After-School Activities.

Neighbourhood Data Table - A summary table of the Well-Being Index and Assets Index data.

Neighbourhood Profiles – A summary of MDI data based on the neighbourhoods in which children live, including children from all participating public schools. Results are provided for the Well-Being Index, the Assets Index and a selection of questions related to after-school time and community belonging and safety.

Please note that neighbourhood data are reported based on children's home postal codes and include all children who live within the school district boundaries. Where neighbourhoods contain fewer than 35 children, the results are suppressed.

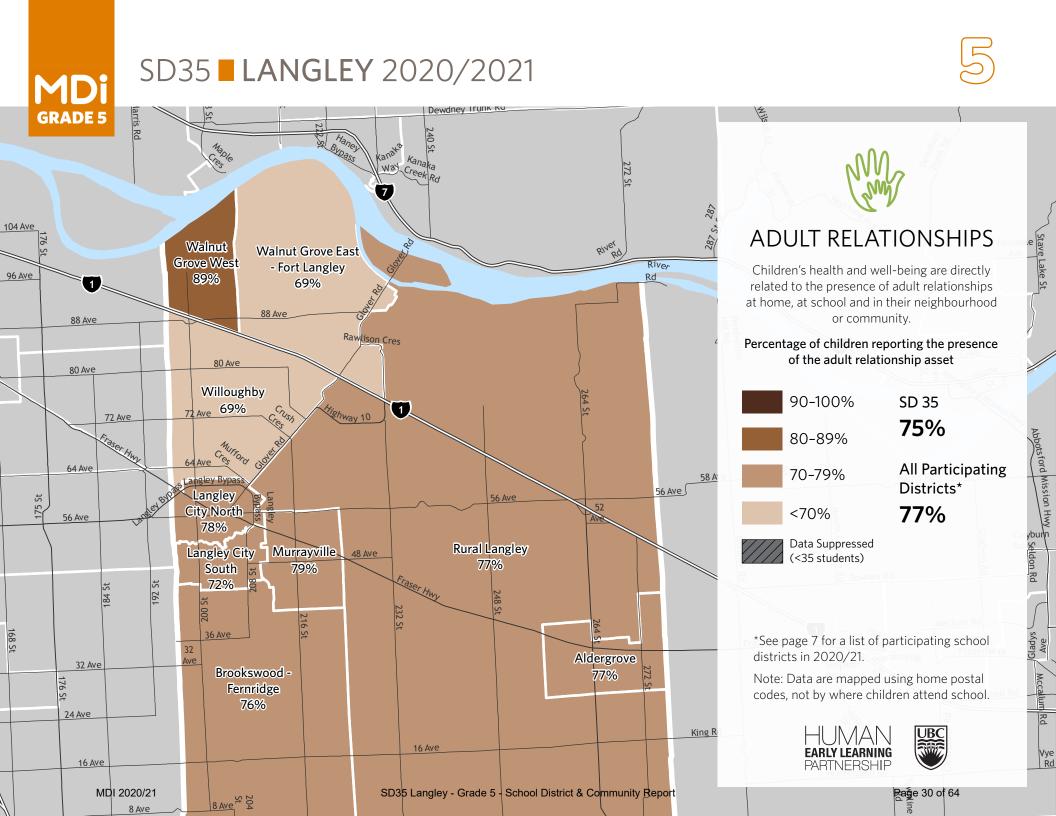
SD35 LANGLEY 2020/2021 MDi Was Creek Rd **WELL-BEING INDEX** 104 Ave Walnut The MDI Well-Being Index is a composite Walnut Grove East Grove West score of 5 measures that are of critical River - Fort Langley 96 Ave importance during the middle years. Children 37% 38% who score in the high range on at least 4 of the 5 measures of well-being and have no low-88 Ave range scores are considered to be "thriving." Rawlison Cres Percentage of Children Thriving 80 Ave 80 Ave 100% Willoughby **SD 35** Highway 10 39% - 65% 72 Ave 36% 60% - 55% 64 Ave 50% **All Participating** angley Bypas Districts* 45% 56 Ave Langley 175 St 56 Ave 40% City North 36% 56 Ave - 35% 26% Rural Langley Murrayville 48 Ave Langley City 39% 0% South 46% 32% Data Suppressed (<35 students) *See page 7 for a list of participating school 36 Ave districts in 2020/21. 32 Aldergrove Ave Note: Data are mapped using home postal 32 Ave Brookswood -36% codes, not by where children attend school. Fernridge 31% 24 Ave King R 16 Ave 16 Ave

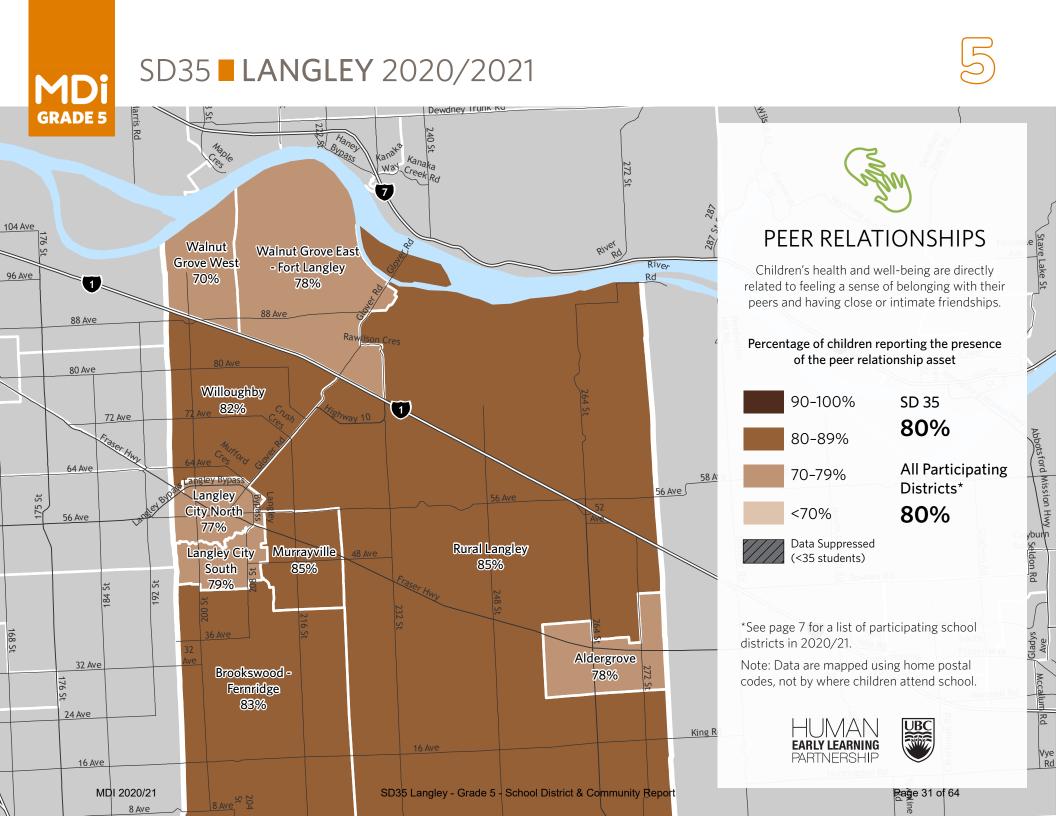
SD35 Langley - Grade 5 - School District & Community Report

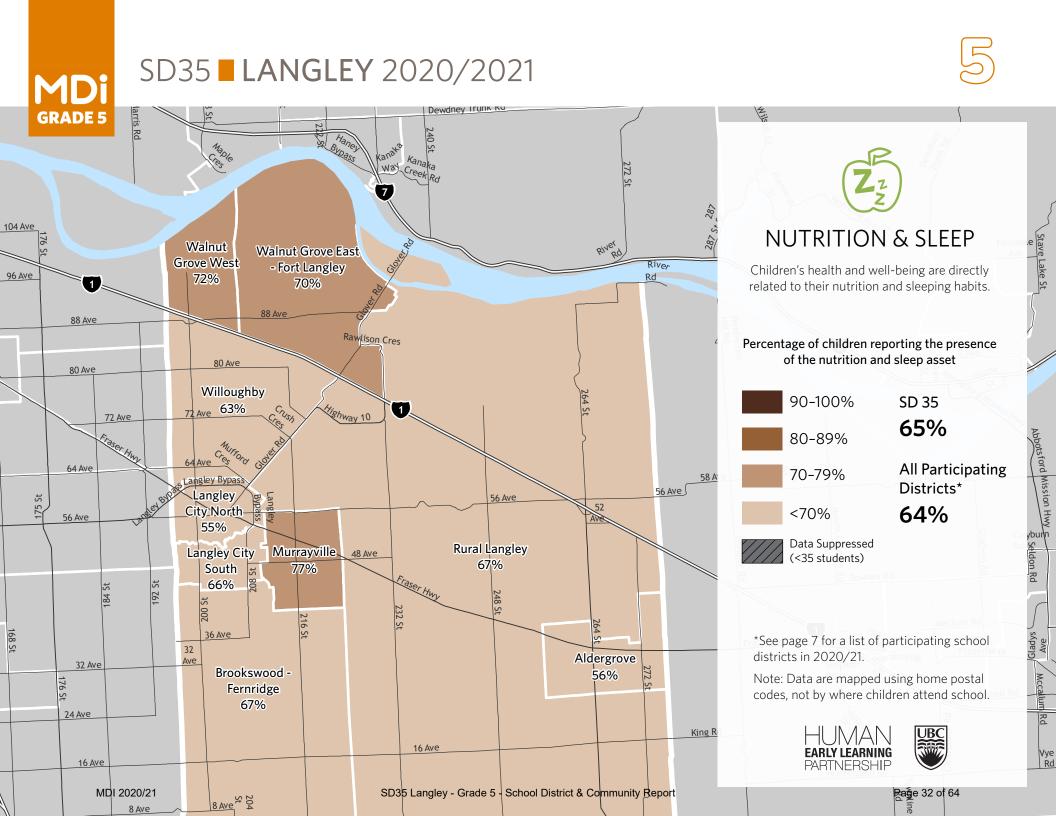
Page 29 of 64

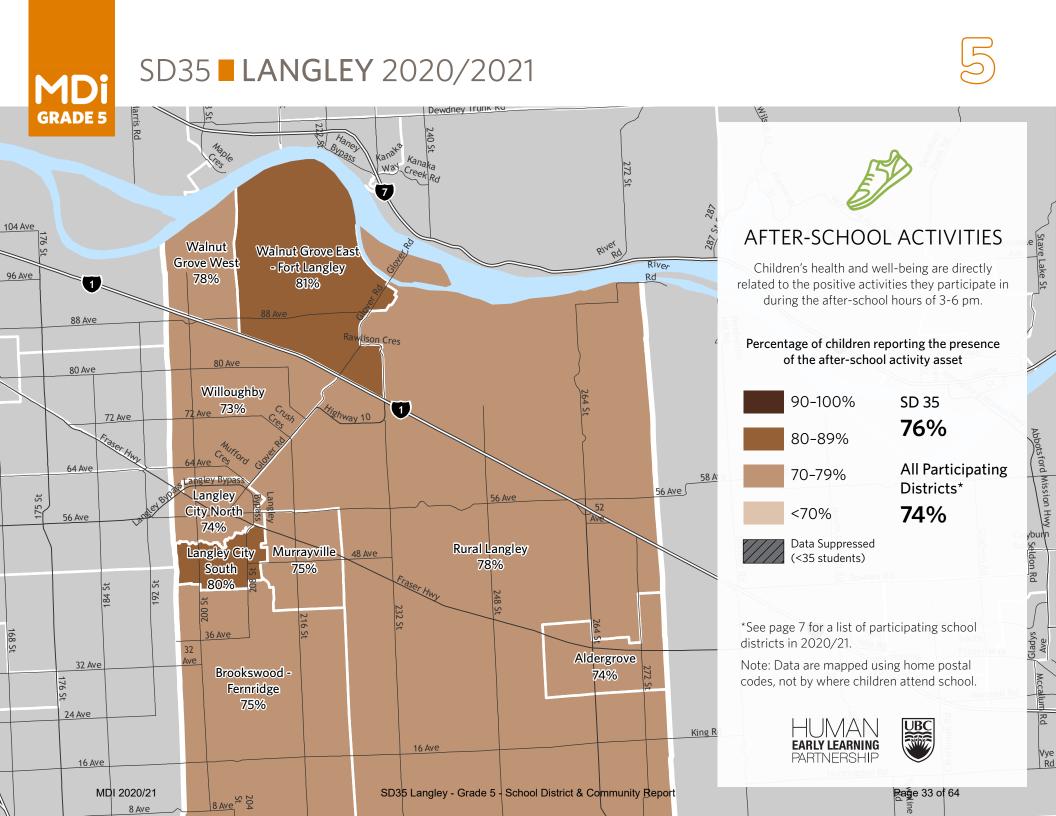
MDI 2020/21

8 Ave











NEIGHBOURHOOD DATA TABLE

WELL-BEING INDEX

ASSETS INDEX

Percentage of children experiencing:



Percentage of children reporting the presence of these assets in their lives:















Neighbourhood	Number of Children	Thriving	Medium to High Well-Being	Low Well-Being	Adult Relationships	Peer Relationships	Nutrition & Sleep	After-School Activities
Aldergrove	93	36%	22%	42%	77%	78%	56%	74%
Brookswood - Fernridge	106	31%	31%	39%	76%	83%	67%	75%
Langley City North	77	26%	32%	42%	78%	77%	55%	74%
Langley City South	80	32%	29%	39%	72%	79%	66%	80%
Murrayville	69	46%	24%	30%	79%	85%	77%	75%
Rural Langley	119	39%	26%	35%	77%	85%	67%	78%
Walnut Grove East - Fort Langley	178	38%	22%	40%	69%	78%	70%	81%
Walnut Grove West	79	37%	24%	39%	89%	70%	72%	78%
Willoughby	360	39%	25%	36%	69%	82%	63%	73%
Langley (SD35)	1,198	36%	26 %	38%	75%	80%	65%	76%
All Participating Districts	9,261	36 %	27%	36%	77%	80%	64%	74%



NEIGHBOURHOOD PROFILE 2020/2021

ALDERGROVE

LANGLEY

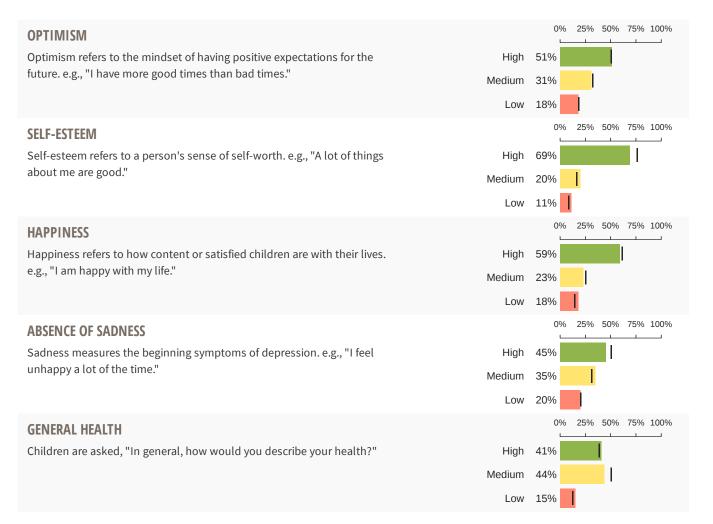
NUMBER OF CHILDREN: 93

WELL-BEING INDEX

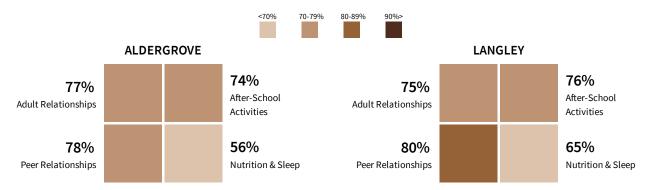


MEASURES COMPRISING THE WELL-BEING INDEX

| School District Average



Percentage of children reporting the presence of an asset



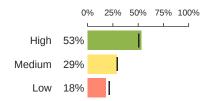
MEASURES COMPRISING THE ASSETS INDEX

ADULT RELATIONSHIPS

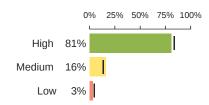
Adults at School

0% 25% 50% 75% 100% High 71% Medium 24% Low 6%

Adults in the Neighbourhood/Community

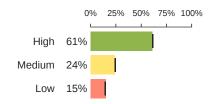


Adults at Home

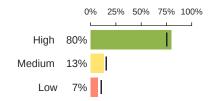


PEER RELATIONSHIPS

Peer Belonging

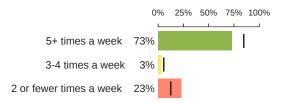


Friendship Intimacy

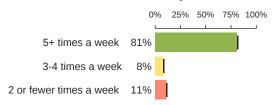


NUTRITION AND SLEEP

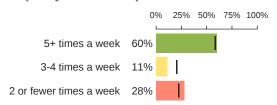
Eating Breakfast



Meals with Adults in Your Family

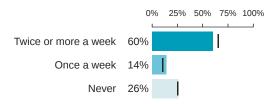


Frequency of Good Sleep



AFTER-SCHOOL ACTIVITIES

Any Organized Activity



School District Average

WHAT CHILDREN WISH TO BE DOING



Children were asked what they want to be doing during the after-school hours of 3pm-6pm:

I am already doing the activities I want to be doing

86%

I wish I could do additional activities

19%

I am doing some of the activities I want, but I wish I could do more

5%

TOP WISHES	(Number of students)
Physical and/or outdoor activities	7
Friends and playing	4
Music and fine arts	1
TOP BARRIERS	(Number of students)
I have to go straight home after school	31
I am too busy	13
None of my friends are interested or want	10

TOD MUCH IEC

to go

AFTER-SCHOOL ACTIVITIES

Children were asked, "During last week AFTER SCHOOL (from 3 pm - 6 pm), how many days did you participate in":

	Not at all	1x /week	2x +/week
Educational lessons or activities	60%	10%	30%
Art or music lessons	61%	17%	23%
Youth organizations	91%	5%	4%
Individual sports with a coach or instructor	76%	13%	11%
Team sports with a coach or instructor	62%	12%	26%



IN YOUR NEIGHBOURHOOD/COMMUNITY THERE ARE PLACES THAT PROVIDE PROGRAMS FOR KIDS YOUR AGE:

67%	1%	32%
Yes	No	Don't know

COMMUNITY BELONGING & SAFETY

IN YOUR NEIGHBOURHOOD/COMMUNITY THERE ARE ADULTS WHO:

(Percentage of children who responded "very much true")



Really care about me.



Believe that I will be a success.



Listen to me when I have something to say.



IN YOUR NEIGHBOURHOOD/COMMUNITY THERE ARE SAFE PLACES WHERE YOU FEEL COMFORTABLE HANGING OUT WITH FRIENDS:

78% Yes 4% No




BROOKSWOOD - FERNRIDGE

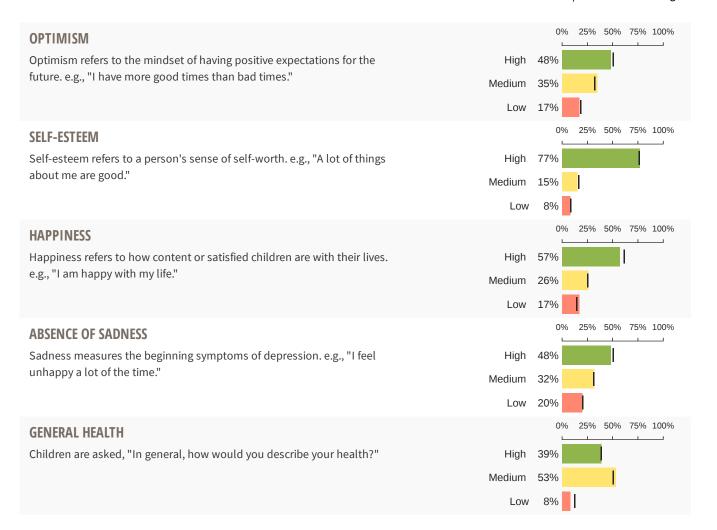
LANGLEY

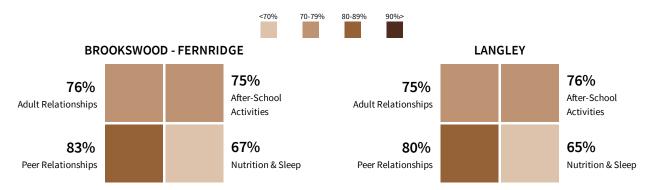
NUMBER OF CHILDREN: 106

WELL-BEING INDEX



MEASURES COMPRISING THE WELL-BEING INDEX





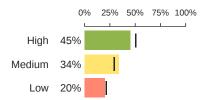
MEASURES COMPRISING THE ASSETS INDEX

ADULT RELATIONSHIPS

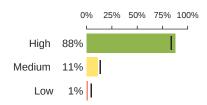
Adults at School

High 68% Medium 26% Low 6%

Adults in the Neighbourhood/Community

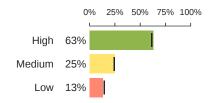


Adults at Home

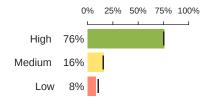


PEER RELATIONSHIPS

Peer Belonging

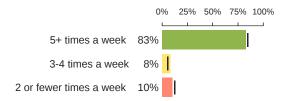


Friendship Intimacy

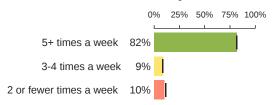


NUTRITION AND SLEEP

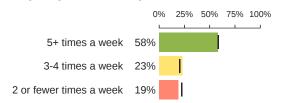
Eating Breakfast



Meals with Adults in Your Family

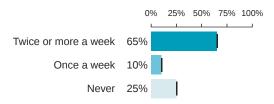


Frequency of Good Sleep



AFTER-SCHOOL ACTIVITIES

Any Organized Activity



WHAT CHILDREN WISH TO BE DOING



Children were asked what they want to be doing during the after-school hours of 3pm-6pm:

I am already doing the activities I want to be doing

81%

I wish I could do additional activities

23%

I am doing some of the activities I want, but I wish I could do more

4%

(Number of students)
16
6
1
(Number of students)
17
12

AFTER-SCHOOL ACTIVITIES

Children were asked, "During last week AFTER SCHOOL (from 3 pm - 6 pm), how many days did you participate in":

	Not at all	1x /week	2x +/week
Educational lessons or activities	59%	17%	24%
Art or music lessons	69%	20%	10%
Youth organizations	89%	7%	4%
Individual sports with a coach or instructor	66%	10%	24%
Team sports with a coach or instructor	54%	8%	38%



IN YOUR NEIGHBOURHOOD/COMMUNITY THERE ARE PLACES THAT PROVIDE PROGRAMS FOR KIDS YOUR AGE:

61%	8%	32%
Yes	No	Don't know

COMMUNITY BELONGING & SAFETY

IN YOUR NEIGHBOURHOOD/COMMUNITY THERE ARE ADULTS WHO:

(Percentage of children who responded "very much true")



Really care about me.



Believe that I will be a success.



Listen to me when I have something to say.



IN YOUR NEIGHBOURHOOD/COMMUNITY THERE ARE SAFE PLACES WHERE YOU FEEL COMFORTABLE HANGING OUT WITH FRIENDS:

74% Yes

I am too busy

9% No 17% Don't know

10

LANGLEY CITY NORTH

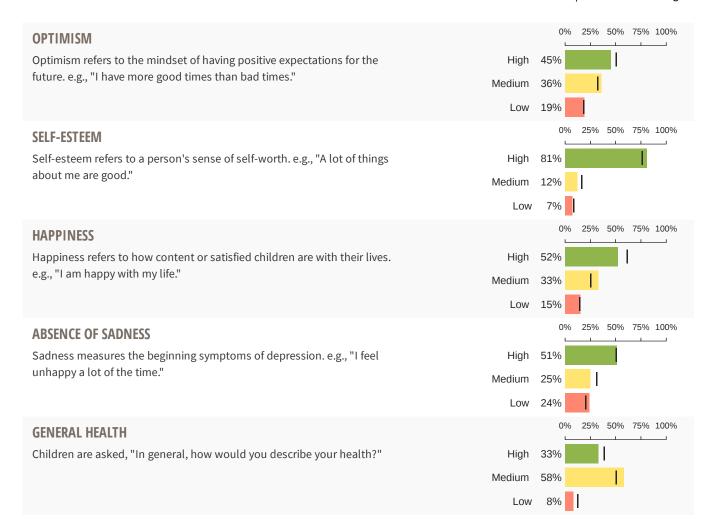
LANGLEY

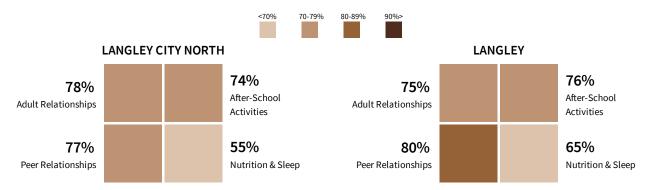
NUMBER OF CHILDREN: 77

WELL-BEING INDEX



MEASURES COMPRISING THE WELL-BEING INDEX





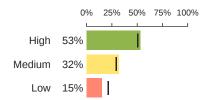
MEASURES COMPRISING THE ASSETS INDEX

ADULT RELATIONSHIPS

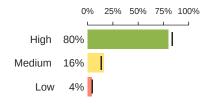
Adults at School

0% 25% 50% 75% 100% High 64% Medium 25% Low 11%

Adults in the Neighbourhood/Community

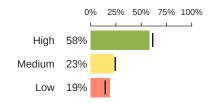


Adults at Home

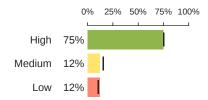


PEER RELATIONSHIPS

Peer Belonging

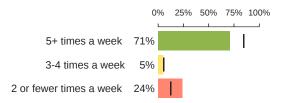


Friendship Intimacy

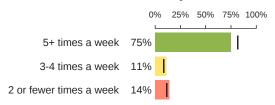


NUTRITION AND SLEEP

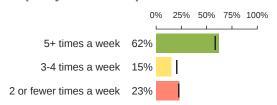
Eating Breakfast



Meals with Adults in Your Family

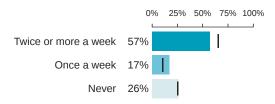


Frequency of Good Sleep



AFTER-SCHOOL ACTIVITIES

Any Organized Activity



WHAT CHILDREN WISH TO BE DOING



Children were asked what they want to be doing during the after-school hours of 3pm-6pm:

I am already doing the activities I want to be doing

75%

I wish I could do additional activities

32%

I am doing some of the activities I want, but I wish I could do more

7%

TOP WISHES	(Number of students)
Physical and/or outdoor activities	10
Learning new things	5
Computer/Video Games/TV	4
TOP BARRIERS	(Number of students)
I have to go straight home after school	23
None of my friends are interested or want to go	13

AFTER-SCHOOL ACTIVITIES

Children were asked, "During last week AFTER SCHOOL (from 3 pm - 6 pm), how many days did you participate in":

	Not at all	1x /week	2x +/week
Educational lessons or activities	59%	13%	28%
Art or music lessons	63%	14%	23%
Youth organizations	81%	10%	9%
Individual sports with a coach or instructor	70%	10%	20%
Team sports with a coach or instructor	62%	14%	25%



IN YOUR NEIGHBOURHOOD/COMMUNITY THERE ARE PLACES THAT PROVIDE PROGRAMS FOR KIDS YOUR AGE:

62%	8%	30%
Yes	No	Don't know

COMMUNITY BELONGING & SAFETY

IN YOUR NEIGHBOURHOOD/COMMUNITY THERE ARE ADULTS WHO:

(Percentage of children who responded "very much true")



Really care about me.



Believe that I will be a success.



Listen to me when I have something to say.



IN YOUR NEIGHBOURHOOD/COMMUNITY THERE ARE SAFE PLACES WHERE YOU FEEL COMFORTABLE HANGING OUT WITH FRIENDS:

75% Yes 11% No

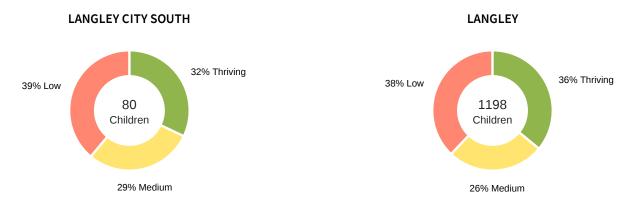


LANGLEY CITY SOUTH

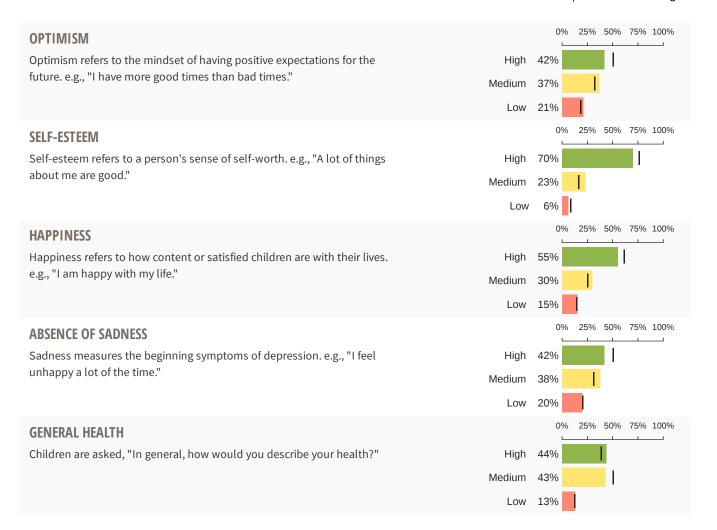
LANGLEY

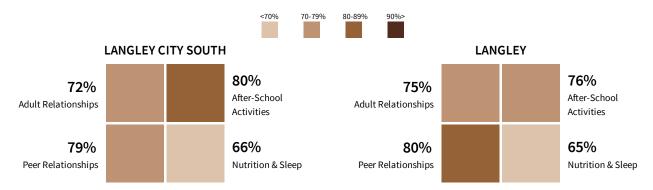
NUMBER OF CHILDREN: 80

WELL-BEING INDEX



MEASURES COMPRISING THE WELL-BEING INDEX

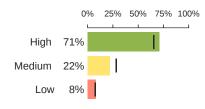




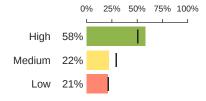
MEASURES COMPRISING THE ASSETS INDEX

ADULT RELATIONSHIPS

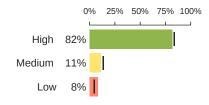
Adults at School



Adults in the Neighbourhood/Community



Adults at Home

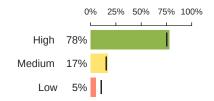


PEER RELATIONSHIPS

Peer Belonging

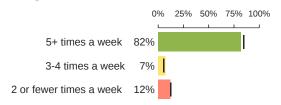


Friendship Intimacy

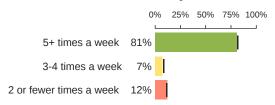


NUTRITION AND SLEEP

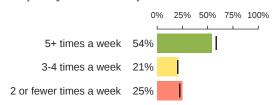
Eating Breakfast



Meals with Adults in Your Family

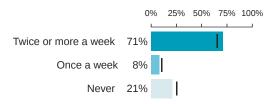


Frequency of Good Sleep



AFTER-SCHOOL ACTIVITIES

Any Organized Activity



WHAT CHILDREN WISH TO BE DOING



Children were asked what they want to be doing during the after-school hours of 3pm-6pm:

I am already doing the activities I want to be doing

80%

I wish I could do additional activities

30%

I am doing some of the activities I want, but I wish I could do more

9%

TOP WISHES	(Number of students)
Physical and/or outdoor activities	6
Music and fine arts	4
Other	3
TOP BARRIERS	(Number of students)
I have to go straight home after school	18
Other	14
The schedule does not fit the times I can attend	13

AFTER-SCHOOL ACTIVITIES

Children were asked, "During last week AFTER SCHOOL (from 3 pm - 6 pm), how many days did you participate in":

	Not at all	1x /week	2x +/week
Educational lessons or activities	63%	12%	25%
Art or music lessons	73%	11%	16%
Youth organizations	86%	6%	8%
Individual sports with a coach or instructor	69%	11%	20%
Team sports with a coach or instructor	53%	15%	32%



IN YOUR NEIGHBOURHOOD/COMMUNITY THERE ARE PLACES THAT PROVIDE PROGRAMS FOR KIDS YOUR AGE:

49%	6%
Yes	No

45% Don't know

COMMUNITY BELONGING & SAFETY

IN YOUR NEIGHBOURHOOD/COMMUNITY THERE ARE ADULTS WHO:

(Percentage of children who responded "very much true")



Really care about me.



Believe that I will be a success.



Listen to me when I have something to say.



IN YOUR NEIGHBOURHOOD/COMMUNITY THERE ARE SAFE PLACES WHERE YOU FEEL COMFORTABLE HANGING OUT WITH FRIENDS:

78% Yes 6% No

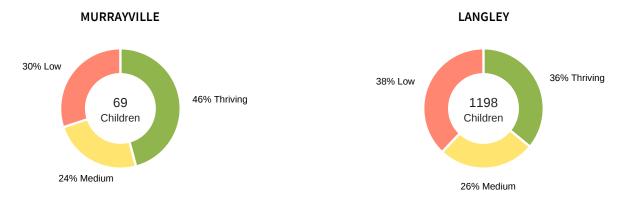


MURRAYVILLE

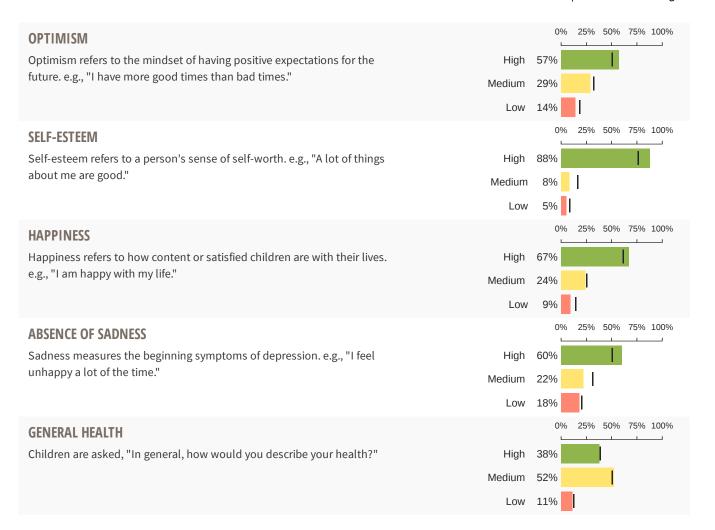
LANGLEY

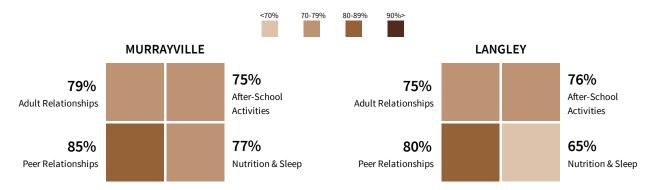
NUMBER OF CHILDREN: 69

WELL-BEING INDEX



MEASURES COMPRISING THE WELL-BEING INDEX





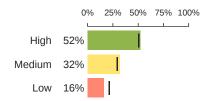
MEASURES COMPRISING THE ASSETS INDEX

ADULT RELATIONSHIPS

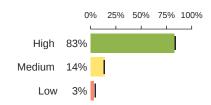
Adults at School

High 70% Hedium 27% Low 3%

Adults in the Neighbourhood/Community

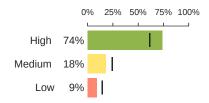


Adults at Home

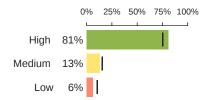


PEER RELATIONSHIPS

Peer Belonging

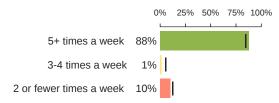


Friendship Intimacy

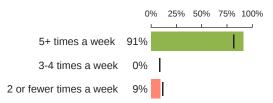


NUTRITION AND SLEEP

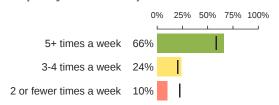
Eating Breakfast



Meals with Adults in Your Family

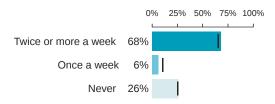


Frequency of Good Sleep



AFTER-SCHOOL ACTIVITIES

Any Organized Activity



WHAT CHILDREN WISH TO BE DOING



Children were asked what they want to be doing during the after-school hours of 3pm-6pm:

I am already doing the activities I want to be doing

86%

I wish I could do additional activities

17%

I am doing some of the activities I want, but I wish I could do more

Other

3%

TOP WISHES	(Number of students)
Physical and/or outdoor activities	9
Friends and playing	3
Music and fine arts	1
TOP BARRIERS	(Number of students)
I have to go straight home after school	19
I am too busy	15

AFTER-SCHOOL ACTIVITIES

Children were asked, "During last week AFTER SCHOOL (from 3 pm - 6 pm), how many days did you participate in":

	Not at all	1x /week	2x +/week
Educational lessons or activities	79%	1%	19%
Art or music lessons	68%	23%	9%
Youth organizations	88%	6%	6%
Individual sports with a coach or instructor	65%	11%	24%
Team sports with a coach or instructor	40%	12%	48%



IN YOUR NEIGHBOURHOOD/COMMUNITY THERE ARE PLACES THAT PROVIDE PROGRAMS FOR KIDS YOUR AGE:

72%	6%
Yes	No

22% Don't know

12

COMMUNITY BELONGING & SAFETY

IN YOUR NEIGHBOURHOOD/COMMUNITY THERE ARE ADULTS WHO:

(Percentage of children who responded "very much true")



Really care about me.



Believe that I will be a success.



Listen to me when I have something to say.



IN YOUR NEIGHBOURHOOD/COMMUNITY THERE ARE SAFE PLACES WHERE YOU FEEL COMFORTABLE HANGING OUT WITH FRIENDS:


90% Yes 3% No

RURAL LANGLEY

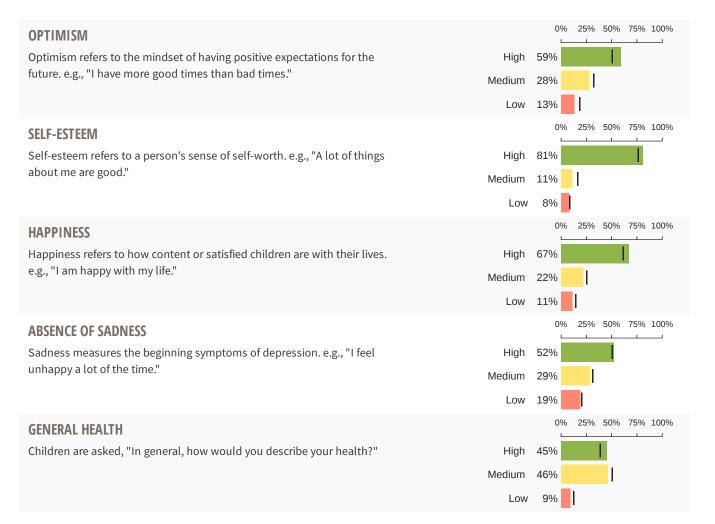
LANGLEY

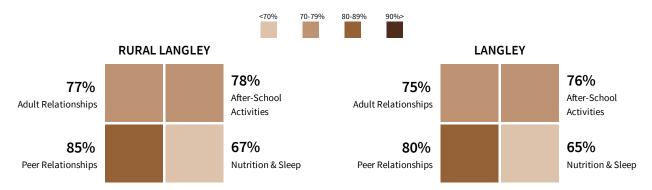
NUMBER OF CHILDREN: 119

WELL-BEING INDEX



MEASURES COMPRISING THE WELL-BEING INDEX

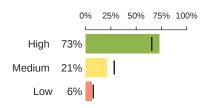




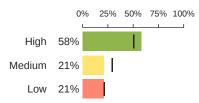
MEASURES COMPRISING THE ASSETS INDEX

ADULT RELATIONSHIPS

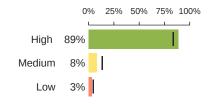
Adults at School



Adults in the Neighbourhood/Community



Adults at Home

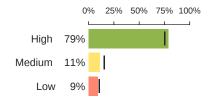


PEER RELATIONSHIPS

Peer Belonging

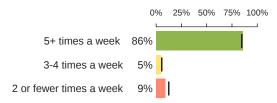


Friendship Intimacy

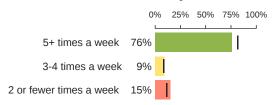


NUTRITION AND SLEEP

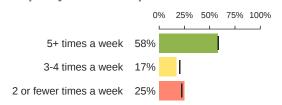
Eating Breakfast



Meals with Adults in Your Family

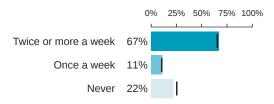


Frequency of Good Sleep



AFTER-SCHOOL ACTIVITIES

Any Organized Activity



WHAT CHILDREN WISH TO BE DOING



Children were asked what they want to be doing during the after-school hours of 3pm-6pm:

I am already doing the activities I want to be doing

80%

I wish I could do additional activities

25%

I am doing some of the activities I want, but I wish I could do more

6%

TOP WISHES	(Number of students)
Physical and/or outdoor activities	9
Friends and playing	7
Music and fine arts	7
TOP BARRIERS	(Number of students)
I have to go straight home after school	35
Other	19
I am too busy	

AFTER-SCHOOL ACTIVITIES

Children were asked, "During last week AFTER SCHOOL (from 3 pm - 6 pm), how many days did you participate in":

	Not at all	1x /week	2x +/week
Educational lessons or activities	68%	10%	22%
Art or music lessons	66%	17%	18%
Youth organizations	87%	6%	7%
Individual sports with a coach or instructor	61%	12%	27%
Team sports with a coach or instructor	52%	11%	37%



IN YOUR NEIGHBOURHOOD/COMMUNITY THERE ARE PLACES THAT PROVIDE PROGRAMS FOR KIDS YOUR AGE:

62%	7%	31%
Yes	No	Don't know

COMMUNITY BELONGING & SAFETY

IN YOUR NEIGHBOURHOOD/COMMUNITY THERE ARE ADULTS WHO:

(Percentage of children who responded "very much true")



Really care about me.



Believe that I will be a success.



Listen to me when I have something to say.



IN YOUR NEIGHBOURHOOD/COMMUNITY THERE ARE SAFE PLACES WHERE YOU FEEL COMFORTABLE HANGING OUT WITH FRIENDS:

79% Yes 7% No



WALNUT GROVE EAST - FORT LANGLEY

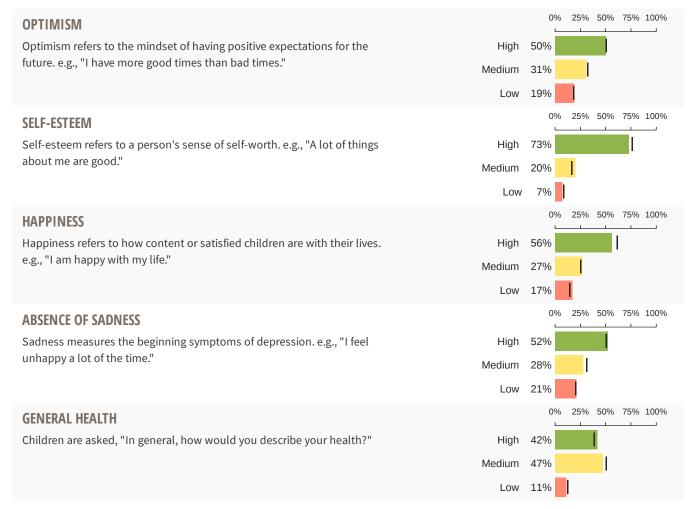
LANGLEY

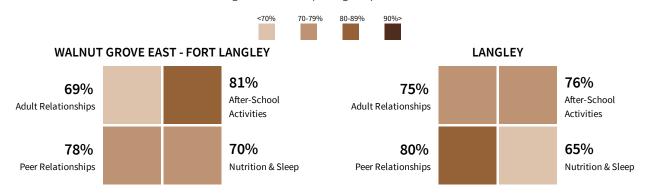
NUMBER OF CHILDREN: 178

WELL-BEING INDEX

WALNUT GROVE EAST - FORT LANGLEY 40% Low 178 Children 22% Medium 26% Medium

MEASURES COMPRISING THE WELL-BEING INDEX





MEASURES COMPRISING THE ASSETS INDEX

ADULT RELATIONSHIPS

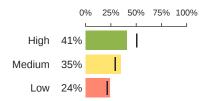
Adults at School

0% 25% 50% 75% 100% High 54% Medium 37%

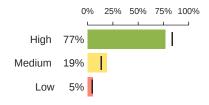
9%

Adults in the Neighbourhood/Community

Low

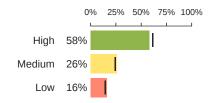


Adults at Home

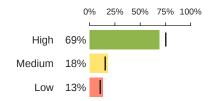


PEER RELATIONSHIPS

Peer Belonging

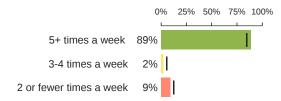


Friendship Intimacy




NUTRITION AND SLEEP

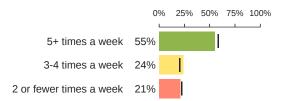
Eating Breakfast



Meals with Adults in Your Family

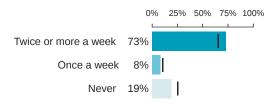


Frequency of Good Sleep



AFTER-SCHOOL ACTIVITIES

Any Organized Activity



WHAT CHILDREN WISH TO BE DOING



Children were asked what they want to be doing during the after-school hours of 3pm-6pm:

I am already doing the activities I want to be doing

82%

I wish I could do additional activities

23%

I am doing some of the activities I want, but I wish I could do more

5%

TOP WISHES	(Number of students)
Physical and/or outdoor activities	21
Friends and playing	9
Free time/relaxing	1
TOP BARRIERS	(Number of students)
I have to go straight home after school	46
I am too busy	32
The schedule does not fit the times I can	20

AFTER-SCHOOL ACTIVITIES

Children were asked, "During last week AFTER SCHOOL (from 3 pm - 6 pm), how many days did you participate in":

	Not at all	1x /week	2x +/week
Educational lessons or activities	57%	14%	29%
Art or music lessons	57%	22%	21%
Youth organizations	84%	8%	7%
Individual sports with a coach or instructor	63%	15%	21%
Team sports with a coach or instructor	55%	7%	38%



IN YOUR NEIGHBOURHOOD/COMMUNITY THERE ARE PLACES THAT PROVIDE PROGRAMS FOR KIDS YOUR AGE:

65%	10%	25%
Yes	No	Don't know

COMMUNITY BELONGING & SAFETY

IN YOUR NEIGHBOURHOOD/COMMUNITY THERE ARE ADULTS WHO:

(Percentage of children who responded "very much true")



 $\begin{array}{c} 21\% \\ \text{Really care about} \\ \text{me.} \end{array}$



Believe that I will be a success.



Listen to me when I have something to say.



IN YOUR NEIGHBOURHOOD/COMMUNITY THERE ARE SAFE PLACES WHERE YOU FEEL COMFORTABLE HANGING OUT WITH FRIENDS:

83% Yes

attend

5% No




WALNUT GROVE WEST

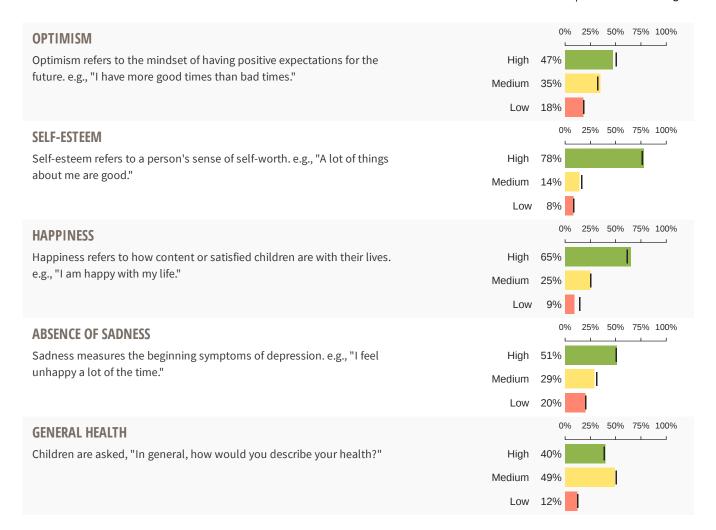
LANGLEY

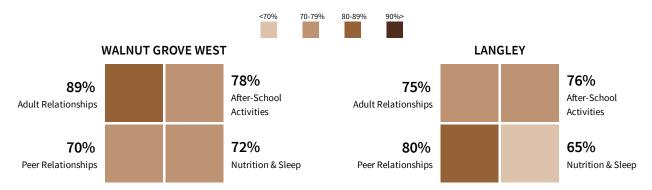
NUMBER OF CHILDREN: 79

WELL-BEING INDEX



MEASURES COMPRISING THE WELL-BEING INDEX

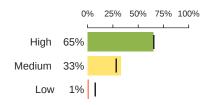




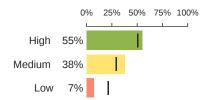
MEASURES COMPRISING THE ASSETS INDEX

ADULT RELATIONSHIPS

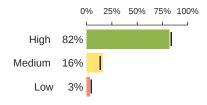
Adults at School



Adults in the Neighbourhood/Community

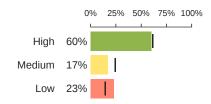


Adults at Home

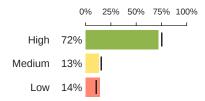


PEER RELATIONSHIPS

Peer Belonging

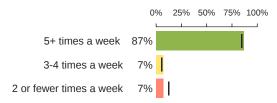


Friendship Intimacy

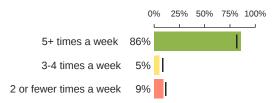


NUTRITION AND SLEEP

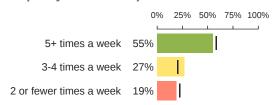
Eating Breakfast



Meals with Adults in Your Family

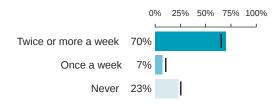


Frequency of Good Sleep



AFTER-SCHOOL ACTIVITIES

Any Organized Activity



WHAT CHILDREN WISH TO BE DOING



Children were asked what they want to be doing during the after-school hours of 3pm-6pm:

I am already doing the activities I want to be doing

81%

I wish I could do additional activities

22%

I am doing some of the activities I want, but I wish I could do more

3%

TOP WISHES	(Number of students)
Physical and/or outdoor activities	10
Learning new things	2
Music and fine arts	2
TOP BARRIERS	(Number of students)
I am too busy	21
I have to go straight home after school	20

TOD MUCH IEC

Other

AFTER-SCHOOL ACTIVITIES

Children were asked, "During last week AFTER SCHOOL (from 3 pm - 6 pm), how many days did you participate in":

	Not at all	1x /week	2x +/week
Educational lessons or activities	64%	12%	24%
Art or music lessons	61%	24%	15%
Youth organizations	89%	3%	8%
Individual sports with a coach or instructor	55%	13%	32%
Team sports with a coach or instructor	55%	4%	41%



IN YOUR NEIGHBOURHOOD/COMMUNITY THERE ARE PLACES THAT PROVIDE PROGRAMS FOR KIDS YOUR AGE:

64%	4%	32%
Yes	No	Don't know

COMMUNITY BELONGING & SAFETY

IN YOUR NEIGHBOURHOOD/COMMUNITY THERE ARE ADULTS WHO:

(Percentage of children who responded "very much true")



Really care about me.



Believe that I will be a success.



Listen to me when I have something to say.



IN YOUR NEIGHBOURHOOD/COMMUNITY THERE ARE SAFE PLACES WHERE YOU FEEL COMFORTABLE HANGING OUT WITH FRIENDS:

86% Yes 6% No 8% Don't know

15

WILLOUGHBY

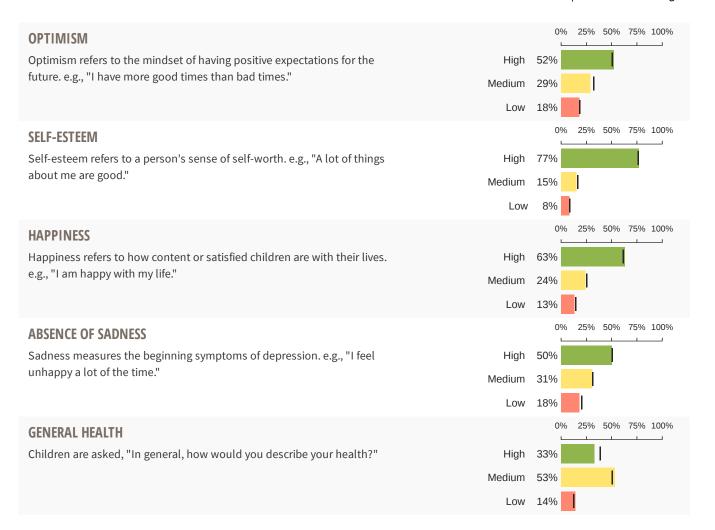
LANGLEY

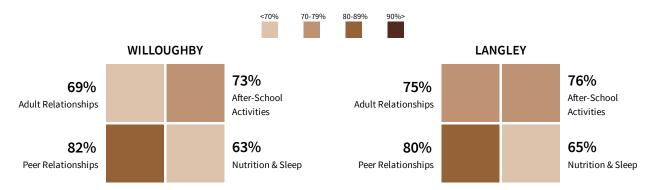
NUMBER OF CHILDREN: 360

WELL-BEING INDEX



MEASURES COMPRISING THE WELL-BEING INDEX





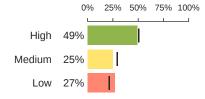
MEASURES COMPRISING THE ASSETS INDEX

ADULT RELATIONSHIPS

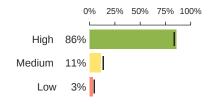
Adults at School

High 63% Medium 31% Low 7%

Adults in the Neighbourhood/Community

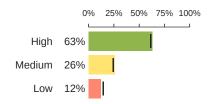


Adults at Home

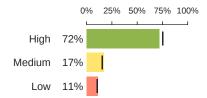


PEER RELATIONSHIPS

Peer Belonging

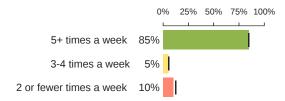


Friendship Intimacy

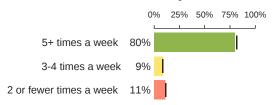


NUTRITION AND SLEEP

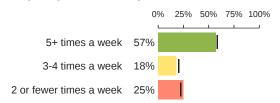
Eating Breakfast



Meals with Adults in Your Family

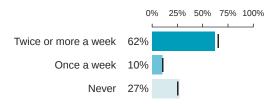


Frequency of Good Sleep



AFTER-SCHOOL ACTIVITIES

Any Organized Activity



WHAT CHILDREN WISH TO BE DOING



Children were asked what they want to be doing during the after-school hours of 3pm-6pm:

I am already doing the activities I want to be doing

70%

I wish I could do additional activities

37%

I am doing some of the activities I want, but I wish I could do more

6%

TOP WISHES	(Number of students)
Physical and/or outdoor activities	66
Music and fine arts	24
Friends and playing	14
TOP BARRIERS	(Number of students)
I have to go straight home after school	109
Other	71

AFTER-SCHOOL ACTIVITIES

Children were asked, "During last week AFTER SCHOOL (from 3 pm - 6 pm), how many days did you participate in":

	Not at all	1x /week	2x +/week
Educational lessons or activities	61%	11%	28%
Art or music lessons	66%	19%	15%
Youth organizations	89%	5%	6%
Individual sports with a coach or instructor	70%	9%	21%
Team sports with a coach or instructor	72%	7%	21%



IN YOUR NEIGHBOURHOOD/COMMUNITY THERE ARE PLACES THAT PROVIDE PROGRAMS FOR KIDS YOUR AGE:

56%	7%	37%
Yes	No	Don't know

COMMUNITY BELONGING & SAFETY

IN YOUR NEIGHBOURHOOD/COMMUNITY THERE ARE ADULTS WHO:

(Percentage of children who responded "very much true")



Really care about me.



Believe that I will be a success.



Listen to me when I have something to say.



IN YOUR NEIGHBOURHOOD/COMMUNITY THERE ARE SAFE PLACES WHERE YOU FEEL COMFORTABLE HANGING OUT WITH FRIENDS:

76% Yes

I am too busy

6% No

18% Don't know

65

REFERENCES

INTRODUCTION TO THE MDI

Jacobs, R. H., Reinecke, M. A., Gollan, J. K., & Kane, P. (2008). Empirical evidence of cognitive vulnerability for depression among children and adolescents: A cognitive science and developmental perspective. *Clinical Psychology Review*, *28*(*5*), 759–782. Science Direct.

Rubin, K. H., Bukowski, W. M., & Parker, J. G. (2006). Peer interactions, relationships, and groups. In N. Eisenberg, W. Damon, & R. M. Lerner (Eds.), *Handbook of child psychology: Social, emotional, and personality development* (pp. 571–645). John Wiley & Sons Inc.

SOCIAL & EMOTIONAL DEVELOPMENT

Domitrovich, C. E., Durlak, J. A., Staley, K. C., & Weissberg, R. P. (2017). Social-emotional competence: An essential factor for promoting positive adjustment and reducing risk in school children. *Child Development*, 88(2), 408-416. http://dx.doi.org/10.1111/cdev.12739

Jones, D. E., Greenberg, M., & Crowley, M. (2015). Early social-emotional functioning and public health: The relationship between kindergarten social competence and future wellness. *American Journal of Public Health*, 105(11), 2283-2290. https://dx.doi.org/10.2105%2FAJPH.2015.302630

Mahoney, J., Weissberg, R., Greenberg, M., Dusenbury, L., Jagers, R., Niemi, K., Schlinger, M., Schlund, J., Shriver, T., VanAusdal, K., & Yoder, N. (2020). Systemic social and emotional learning: Promoting educational success for all preschool to high school students. American Psychologist, 1-16. https://casel.org/wp-content/uploads/2020/10/Design-Systemic-SEL.pdf

Schreier H., Schonert-Reichl K., & Chen E. (2013). Effect of volunteering on risk factors for cardiovascular disease in adolescents: a randomized controlled trial. *JAMA Pediatrics*, 167(4): 327–332.

Skinner, E. A., & Zimmer-Gembeck, M. J. (2016). Development of coping during middle childhood: Cognitive reappraisal, mental modes of coping, and coordination with demands. In E. A. Skinner & M. J. Zimmer-Gembeck, *The Development of Coping* (pp. 163–183). Cham: Springer International Publishing.

Weissberg, R.P., Durlak, J.A., Domitrovich, C.E., & Gullotta, T.P. (2015). Social and emotional learning: Past, present, and future. In J.A. Durlak, C.A. Domitrovich, R.P. Weissberg, & T.P. Gullotta (Eds.) *Handbook of social and emotional learning (3–19).* New York, NY: Guildford Press.

PHYSICAL HEALTH & WELL-BEING

Forrest, C. B., Bevans, K. B., Riley, A. W., Crespo, R., & Louis, T. A. (2013). Health and school outcomes during children's transition into adolescence. *Journal of Adolescent Health*, 52(2), 186-194. https://doi.org/10.1016/j.jadohealth.2012.06.019

Harrison, M. E., Norris, M. L., Obeid, N., Fu, M., Weinstangel, H., & Sampson, M. (2015). Systematic review of the effects of family meal frequency on psychosocial outcomes in youth. *Canadian Family Physician*, *61*(2), 96–106.

Hertzman, C., & Boyce. T. (2010). How experience gets under the skin to create gradients in developmental health. *Annual Review of Public Health*, 31(1), 329 - 347. https://doi.org/10.1146/annurev.publhealth.012809.103538

Moeijes, J., van Busschbach, J. T., Bosscher, R. J., & Twisk, J. W. R. (2018). Sports participation and psychosocial health: A longitudinal observational study in children. *BMC Public Health*, *18*(702). https://doi.org/10.1186/s12889-018-5624-1

Reichelt, A. C. (2016). Adolescent maturational transitions in the prefrontal cortex and dopamine signaling as a risk factor for the development of obesity and high fat/high sugar diet induced cognitive deficits. *Frontiers in Behavioral Neuroscience*, 10, 1–17.

Smaldone A, Honig J., & Byrne M. (2007). Sleepless in America: inadequate sleep and relationships to health and well-being of our nation's children. *Pediatrics*, 119 (suppl 1): S29-S37.

CONNECTEDNESS

Emerson, S. D., Mâsse, L. C., Ark, T. K., Schonert-Reichl, K. A., & Guhn, M. (2018). A population-based analysis of life satisfaction and social support among children of diverse backgrounds in British Columbia, Canada. *Quality of Life Research*, 27(10), 2595-2607. https://doi.org/10.1007/s11136-018-1922-4

First Nations Information Governance Centre. Now is the time: Our data, our stories, our future. The national report of the First Nations regional early childhood, education, and employment survey. Ottawa, ON: FNIGC; 2016. Available from https://fnigc.ca/wp-content/uploads/2021/01/FNIGC_FNREEES-National-Report-2016-EN_FINAL_01312017.pdf.

Gadermann, A. M., Guhn, M., Schonert-Reichl, K. A., Hymel, S., Thomson, K., & Hertzman, C. (2015). A population-based study of children's well-being and health: the relative importance of social relationships, health-related activities, and income. *Journal of Happiness Studies*, *17*, 1847–1872.

Guhn, M., Schonert-Reichl, K. A., Gadermann, A. M., Hymel, S., & Hertzman, C. (2013). A population study of victimization, relationships, and well-being in middle childhood. *Journal of Happiness Studies*, *14*(*5*), 1529–1541.

Masten, A. S. (2018). Resilience theory and research on children and families: past, present, and promise. *Journal of Family Theory & Review*, *10*(1), 12-31. https://doi.org/10.1111/jftr.12255

Oberle, E., Guhn, M., Gadermann, A. M., Thomson, K., & Schonert-Reichl, K. A. (2018). Positive mental health and supportive school environments: A population-level longitudinal study of dispositional optimism and school relationships in early adolescence. *Social Science & Medicine*, 214, 154–161.

Oberle, E., Schonert-Reichl, K. A., Guhn, M., & Hertzman, C. (2014). The role of supportive adults in promoting positive development in middle childhood: a population-based study. *Canadian Journal of School Psychology*, *29*, 296-316.

Olsson, C., McGee, R., Nada-Raja, S., & Williams, S. (2013). A 32-year longitudinal study of child and adolescent pathways to well-being in adulthood. *Journal of Happiness Studies*, 14(3), 1069–1083.

Thomson, K. C., Oberle, E., Gadermann, A. M., Guhn, M., Rowcliffe, P., & Schonert-Reichl, K. A. (2018). Measuring social-emotional development in middle childhood: The Middle Years Development Instrument. *Journal of Applied Developmental Psychology, 55*, 107–118. https://doi.org/10.1016/j.appdev.2017.03.005

Veiga, F., Wentzel, K., Melo, M., Pereira, T., Faria, L., & Galvão, D. (2014). Students'engagement in school and peer relations: A literature review. *In I Congresso Internacional Envolvimento dos Alunos na Escola: Perspetivas da Psicologia e Educação* (pp. 196–211).

Werner, E. E. (2004). Journeys from childhood to midlife: Risk, resilience, and recovery. *Pediatrics*, *114*(2), 492–492. https://doi.org/10.1542/peds.114.2.492

USE OF AFTER-SCHOOL TIME

Diamond, A. (2014). Want to optimize executive functions and academic outcomes?: Simple, just nourish the human spirit. In *Minnesota Symposia on Child Psychology* (Vol. 37, p. 205). NIH Public Access.

Durlak, J. A., Weissberg, R. P., & Pachan, M. (2010). A meta-analysis of after-school programs that seek to promote personal and social skills in children and adolescents. *American Journal of Community Psychology*, 45(3-4), 294–309.

Immordino-Yang, M. H., Christodoulou, J. A., & Singh, V. (2012). Rest is not idleness implications of the brain's default mode for human development and education. *Perspectives on Psychological Science*, *7*(*4*), 352–364.

Schonert-Reichl, K. A., Guhn, M., Gadermann, A., Hymel, S., Sweiss, L., & Hertzman, C. (2013). Development and validation of the Middle Years Development Instrument (MDI): Assessing children's well-being and assets across multiple contexts. *Social Indicators Research*, 114(2), 345-369. https://doi.org/10.1007/s11205-012-0149-y.

Thouin, É., Dupéré, V., Dion, E., McCabe, J., Denault, A-S., Archambault, I. Brière, F.N., Leventhal, T., & Crosnoe, R. (2020) School-based extracurricular activity involvement and high school dropout among at-risk students: Consistency matters. *Applied Developmental Science*, 1-14. https://doi.org/10.1080/10888691.2020.1796665

Vandell, D. L., Lee, K. T. H., Whitaker, A. A., & Pierce, K. M. (2020). Cumulative and differential effects of early child care and middle childhood out-of-school time on adolescent functioning. *Child Development*, 91(1), 129-144. https://doi.org/10.1111/cdev.13136

Wade C. (2015). The longitudinal effects of after-school program experiences, quality, and regulatable features on children's social-emotional development. *Child and Youth Services Review*, *48*, 70–79.

SCHOOL EXPERIENCES

Binfet, J., Gadermann, A., & Schonert-Reichl, K. (2016). Measuring kindness at school: psychometric properties of a school kindness scale for children and adolescents. *Psychology in the Schools*, *53(2)*, 111–126.

Eccles, J. S., & Roeser, R. W. (2011). Schools as developmental contexts during adolescence. *Journal of Research on Adolescence*, 21(1), 225-241. http://dx.doi.org/10.1111/j.1532-7795.2010.00725.x

van Harmelen A. L., Gibson, J. L., St. Clair, M. C., Owens, M., Brodbeck, J., Dunn, V., ... Goodyer, I. M. (2016). Friendships and family support reduce subsequent depressive symptoms in at-risk adolescents. *PLoS ONE 11(5)*: e0153715.

van Noorden, T. H., Haselager, G. J., Cillessen, A. H., & Bukowski, W. M. (2015). Empathy and involvement in bullying in children and adolescents: A systematic review. *Journal of Youth and Adolescence*, 44(3), 637–657

Wang, M.-T., & Degol, J. L. (2016). School climate: A review of the construct, measurement, and impact on student outcomes. *Educational Psychology Review*, 28(2), 315-352. https://doi.org/10.1007/s10648-015-9319-1

For all publications on the MDI including ones on reliability and validity visit, the <u>Discover MDI Field Guide</u> (https://www.discovermdi.ca/references//).